

MANONMANIAM SUNDARANAR UNIVERSITY TIRUNELVELI-627 012, TAMILNADU, INDIA

CENTRE FOR INFORMATION TECHNOLOGY AND ENGINEERING

Board of Studies Meeting Held on 24.06.2019

M.Sc. Data Analytics (CBCS-University Department)

Regulations, Scheme and Syllabus For those who joined from the academic year 2019-2020 onwards

Submitted by Chairman, BOS and Head, Centre for Information Technology and Engineering,

to

The Registrar Manonmaniam Sundaranar University Tirunelveli - 12

MANONMANIAM SUNDARANAR UNIVERSITY TIRUNELVELI-627 012, TAMILNADU, INDIA

Centre for Information Technology and Engineering M.Sc. Data Analytics (CBCS-University Department)

Regulations, Scheme and Syllabus For those who joined from the academic year 2019-2020 onwards

Preamble:

Objective of the Course: M.Sc. degree programme in Data Analytics is designed to provide the students a long term career scope in the IT industry of present and forthcoming decades. Through the program, the students shall be exposed to the wide application possibilities of Data Analytics, the Data storage and processing platforms, the most popular tools and techniques for Data Analytics so that they acquire skills to develop real-time Data Analytics and Big Data Analytics projects to pursue career in contemporary IT industry and carry out research as time, environment and society dictates.

Curriculum Design strategy: Curriculum Highlights The M.Sc. degree programme in Data Analytics (M.Sc.DA) is a fine curriculum aimed squarely at producing graduates with the multi-faceted skills needed to draw insights from complex data sets, and to be able to communicate those insights effectively. The Super-Child of five major fields, Mathematics, Statistics, Computer Science, Information Technology and Business Management; it is the product of the interdisciplinary group of faculty members and practicing professionals involving mathematicians, statisticians, computer scientists, IT professionals, economists, operations researchers, and experts in various fields of business and management.

Uniqueness of M.Sc.DA programme: The M.Sc.DA is designed as a single, fullyintegrated course of study—not a menu of core and elective courses—taught exclusively to students in the program. It is highly interactive. Students work together in teams and receive personalized coaching to improve their productivity. It is an intensive 20-month learning experience designed to immerse students into the acquisition of practical knowledge and application of methods and techniques. The curriculum is carefully calibrated that would get updated continuously to meet the evolving challenges facing data scientists. The CITE department possesses classrooms, team rooms, study spaces, and other amenities under one roof, as well as the faculty and staff who are available to interact with students throughout the day.

Students Centric Curriculum Design: M.Sc.DA students can hone their skills working on challenging problems with actual data shared from business organizations. The Practical Project work spans eight months and culminates with an executive-level report and presentation to the industry sponsor. Students will work with leading industry-standard programming tools. M.Sc.DA students will work with every industry that include some of the world's leading organizations and best known brands.

Learning Freedom to Students through MOOCs: Courses can be done by a student on Massive Open Online Courses - MOOC platform SWAYAM, edX, etc that can be credit transferred to the course basket as equivalent to classroom based courses based on the BoS recommendations approved from time-to-time.

With two decades of experienced faculty and industry expertise, the curriculum has contents capable of producing superior student outcomes.

A. REGULATIONS/ PROGRAM SPECIFIC REQUIREMENTS

A1: Duration of the Course:

The M.Sc. DA programme is a 2 years full time programme spread over four semesters.

A2: Eligibility for Admission:

The minimum eligibility conditions for admission to the M.Sc. programme in Data Analytics are given below.

The candidates who seek admission into the first semester of the M.Sc. programme in Data Analytics course will be required to have passed the Bachelor's / Master's degree or equivalent in Science (B.Sc. /M.Sc.) or Engineering (B.E. /M.E.) or

Management (BBA /MBA) or Commerce or Finance or Economics or Econometrics from Manonmaniam Sundaranar University or any other Indian University or equivalent in any one of the following disciplines:

- Statistics
 Mathematics
 Business Administration
 Information Technology
 Information Technology and E-Commerce
 Computer Science
 Computer Applications
 Any other discipling with Statistics/Mathematics
- 8. Any other discipline with Statistics/Mathematics or Commerce /Finance with Applications of Statistics/Mathematics/Computer/IT as a subject.

A3: Credit Requirement for the Degree:

The general Regulations of the Choice Based Credit System programme of Manonmaniam Sundaranar University are applicable to this programme. The University requirement for the M.Sc. programme is completion of 90 credits of course work, out of which 5 credits should be through the mini project, 18 credits should be through the 4th semester main project work, remaining 64 credits should be through Core, Elective and Supportive Course papers. A Core course has 4 credits, elective, Supportive subjects weigh 3 credits and Practical subjects weigh 2 credits. No candidate will be eligible for the Degree of M.Sc.(Master of Science) in Data Analytics unless the candidate has undergone the prescribed courses of study for a period not less than 4 semesters and has acquired 90 credits and other passing requirements in all subjects of study. The marks, M_i obtained by the student in each subject, *i* shall be multiplied by the credit of that subject, C_i ; such marks of all '*n*' subjects are added up and divided by the total credit (90) to obtain the Consolidated Percentage of Marks.

Consolidated Percentage of Marks =
$$\frac{\sum_{i=0}^{n} C_{i} \times M_{i}}{\sum_{i=0}^{n} C_{i}}$$

A5: Attendance Requirement:

A candidate will be permitted to appear for the semester examination only if the candidate keeps not less than 75 percent attendance. The University condonation rules are

applicable for those who lack minimum of 75% attendance. The candidates with less than 60% attendance will have to repeat the concerned entire semester.

A6: Assessment

The assessment will comprise Continuous Internal Assessment (CIA) carrying a maximum of 25% marks and end-semester Examination carrying a maximum of 75% marks in each theory subject (Core/Elective/Supportive Course). For practical subjects, Internship and Major Project, the CIA is carried out for 25% marks and the External Assessment (Final Lab Exam, Lab Report, Viva-Voce for Practical Subjects and Final Project Presentation, Project Report, Viva-Voce for Internship and Major Project) is for 75% marks.

Semester examination will be conducted for all subjects of study, at the end of each Semester.

If a Student wants to carry out the final Major project work in 4th semester in an IT company, the student can get permission from the concerned Project Supervisor and Head of the Department after submitting the Acceptance Letter from the IT Company.

Assessing and Transferring credits earned from a MOOC Course

To assess and transfer the number of credits to be given to a MOOC course done by a candidate, a Viva Voce has to be conducted for the candidate by a department committee chaired by the Head of the department with two other faculty members from the department. On successful completion of the Viva Voce, the department committee will recommend the credit transfer of the course to the office of the Controller of Examinations.

A7: Passing Requirements

A candidate who secures not less than 50 percent marks in end-semester examination and not less than 50 percent of the total marks (Continuous Internal Assessment + end-semester examination) in any subject of study will be declared to have passed the subject.

A Candidate who successfully completes the course and satisfies the passing requirements in all the subjects of study and curricular requirements will be declared to have qualified for the award of the Degree.

A8: Classification of successful candidates

The candidates who passed written papers, practical papers and Projects shall be classified as follows. Total Marks secured in written papers, practical papers and Project work altogether put as overall percentage along with the credits.

The classification is as follows,

Marks Overall %	Classification
1. 75% and above with a First attempt	
Pass in all subjects	I Class with Distinction
2. i) 75% above from multiple attempts	I Class
ii) 60% to below 75%	I Class
3. 50% to below 60%	II Class

A9: Academic Session

The academic year normally begins in July every year and ends in April. These regulations will come into effect from the academic year 2019-2020 onwards.

PROGRAMME EDUCATIONAL OBJECTIVES (PEO)

The objectives of the program are to:

PEO1. To Establish Data Analytics as the need of the hour for IT industries.

PEO2. To acquire knowledge in the basics of Data Analytics,

PEO3. To acquire knowledge in the statistical and mathematical concepts, tools and techniques for Data Analytics

PEO4. To empower the student to gain specialist expertise in at least one of the domain areas of Data Analytics like Social Media Data Analytics, Marketing Data Analytics, Financial data Analytics etc. using Descriptive, Diagnostic, Predictive and Prescriptive approaches in Data Analytics.

PEO5. To acquire knowledge in the necessary ethical skills as a Data Analytics professional or Scientist.

PEO6. To understand the need for life-long learning as an IT professional.

PROGRAMME SPECIFIC OUTCOMES (PSO):

PSO1. Analytics Knowledge: Able to identify the scope of Data Analytics in a particular domain.

PSO2. Problem Analysis: Able to identify, plan, design and complete Data Analytics Projects.

PSO3. Modern Tool usage: Able to take up Data Analytics as time, environment and society dictates using modern tools and techniques.

PSO4. Ethics: Able to understand his/her ethical responsibility.

PSO5. Research: Competent to solve complex problems using research based knowledge, methods and techniques.

PSO6. Specific and Team work solving: Ability to understand each phase in the data analytics projects and work as an individual or a group to deliver a best analysis.

	PSO1	PSO2	PSO3	PSO4	PSO5	PSO6
PE01	М	S	S	М	М	S
PE02	S	S	S	М	М	М
PE03	М	S	S	М	М	М
PE04	S	S	S	S	S	S
PE05	М	S	М	S	М	L
PE06	L	М	М	М	S	S

PEO vs. PSO Mapping

S- Strong, M – Middle, L – Low

GRADUATE ATTRIBUTES of M.Sc. DATA ANALYTICS

GA1. Deep Discipline Knowledge: Informed and trained in Data Analytics by cutting edge research, frame-structured throughout their program of studies acquired from personal interaction with research active educators and Industry Practitioner.

GA2. Critical Thinking and Problem Solving: Steeped in Data Analytics research methods and rigour based on empirical evidence and the scientific approach to knowledge development demonstrated through appropriate and relevant assessment. Acquire knowledge in the statistical and mathematical concepts, tools and techniques for Data Analytics

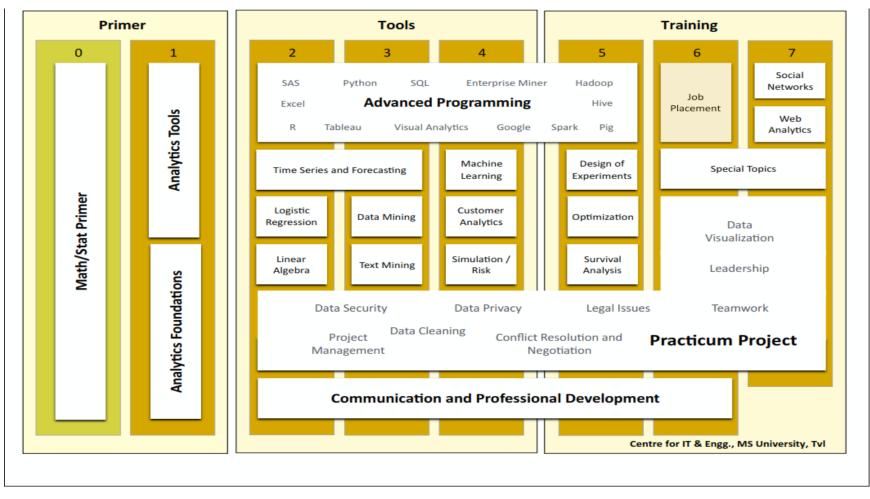
GA3. Teamwork and Communication Skills: Developed from, with, and via the honed through assessment and practice throughout the program of studies encouraged and valued in all aspects of learning.

GA4. Career and Leadership Readiness: Technology savvy professional and, where relevant, fully accredited forward thinking and well informed tested and validated by work based experiences. Self-Transformed to gain specialist expertise in at least one of the domain areas of Data Analytics like Social Media Data Analytics, Marketing Data Analytics, Financial data Analytics etc. using Descriptive, Diagnostic, Predictive and Prescriptive approaches in Data Analytics.

GA5. Intercultural and Ethical Competency: Adept at operating in other cultures comfortable with different nationalities and social contexts; Able to determine and contribute to desirable social outcomes, demonstrated by study abroad or with an understanding of indigenous knowledges. Acquire knowledge in the necessary ethical skills as a Data Analytics professional or Decision Scientist

GA6. Self-awareness and Emotional Intelligence: A capacity for self-reflection and a willingness to engage in self-appraisal; Open to objective and constructive feedback from supervisors and peers; Able to negotiate difficult social situations, diffuse conflict and engage positively in purposeful debate. Understand the need for life-long learning as an IT professional.

PEO	PEO1	PEO2	PEO3	PEO4	PEO5	PEO6
GA						
GA1						
GA2						
GA3						
GA4						
GA5						
GA6						



Course Framework for M.Sc. Data Analytics

Semester			The	eory						Credit
1.	Data Analytics (4)	Mathemati cs for Data Analytics (4)	Statisti cal Learni ng for Data Analyti cs (4)	No SQL Database Managemen t (4)	Data Visu for Analy R and Pyt	tics using	NoSQL Database Management Laboratory (2)	Data Visualizatio n for Analytics Laboratory using R and Python (2)		24
2.	Machine Learning (4)	Descriptive and Discovery Analytics (4)	Electiv e 1 (3)	Elective 2 (3)	Elective 3 – (3)	Supporti ve Course 1 (3)	Machine Learning Laboratory (2)	Descriptive and Discovery Analytics Laboratory (2)		24
3.	Predictive and Prescriptiv e Analytics (4)	Professiona l ethics (4)	Electiv e4 (3)	Elective 5 - (3	3)	Supporti ve Course 2 (3)	Predictive and Prescriptive Analytics Laboratory (2)		Internsh ip / Industri al Training (2)	21
4.	Elective 6 (3)		Electiv e7 (3)	Elective 8 (3)		1	Dissertation / Major Project work (12)			21

Scheduling of Courses for M.Sc. DATA ANALYTICS – For Students admitted from the Academic year 2019-20.

B.SCHEME FOR M.Sc. (BIG DATA ANALYTICS)

(For those who joined from the academic year 2019-2020 onwards)

Sem-	Title of the Subject	Status*	Hrs/ week	Credits	Max	ximum M	larks	Pas Mini Perce	mum
ester		Sta	Hrs/	Cre	Inte- rnal	Exte- rnal	Total	Exter nal	Total
FIRST	SEMESTER								
Ι	Data Analytics (E - Pathashala)	С	4	4	25	75	100	50	50
Ι	Mathematics for Data Analytics	С	4	4	25	75	100	50	50
Ι	Statistical Learning for Data Analytics	С	4	4	25	75	100	50	50
Ι	No SQL Database Management	С	4	4	25	75	100	50	50
Ι	Data Visualization for Analytics using R and Python	С	4	4	25	75	100	50	50
Ι	NoSQL Database Management Laboratory	L	2	2	50	50	100	50	50
Ι	Data Visualization for Analytics Laboratory using R and Python	L	2	2	50	50	100	50	50
	I Semester Total Credits			24					
SECO	ND SEMESTER								
II	Supportive Course I	S	3	3	25	75	100	50	50
II	Machine Learning	С	4	4	25	75	100	50	50
II	Descriptive and Discovery Analytics	С	4	4	25	75	100	50	50
II	Elective 1	Е	3	3	25	75	100	50	50
II	Elective 2	Е	3	3	25	75	100	50	50
II	Elective 3	Е	3	3	25	75	100	50	50
II	Machine Learning Laboratory	L	2	2	50	50	100	50	50
II	Descriptive and Discovery Analytics Laboratory	L	2	2	50	50	100	50	50
	II Semester Total Credits			24					
THIRI) SEMESTER								
III	Supportive Course II	S	3	3	25	75	100	50	50
III	Predictive and Prescriptive Analytics	С	4	4	25	75	100	50	50
III	Ethics for Data Scientists	С	4	4	25	75	100	50	50

III	Elective 4	Е	3	3	25	75	100	50	50
III	Elective 5	Е	E 3		25	75	100	50	50
III	Predictive and Prescriptive Analytics Laboratory	L 2		2	50	50	100	50	50
III	Internship/Mini Project	P 5		2	50	50	100	50	50
	III Semester Total Credits			21					
FOUR	FOURTH SEMESTER								
IV	Elective 6	Е	3	3	25	75	100	50	50
IV	Elective 7	Е	3	3	25	75	100	50	50
IV	Elective8	Е	3	3	25	75	100	50	50
IV	Major Project	Р	10	12	50	50	100	50	50
	IV Semester Total Credits			21			•		
	OVERALL TOTAL CREDITS			90					
~ 1	Lab C Commentioner E Electioner D Developet				1				

*C-Core, L-Lab, S-Supportive, E-Elective, P-Project

Subj	ects for Electives 1,4									
S1.		tus	Hrs/week	Credits	Maximum Marks			Passing Minimum Percentage		
No.	Title of the Subject	Status	Cre Cre Sta Sta Sta Sta		Exte- rnal	Total	External	Total		
A1	¹¹ Natural Language Processing for Data Analytics		3	3	25	75	100	50	50	
A2	Big Data Analytics on Genomic Data	Е	3	3	25	75	100	50	50	
A3	Big Data in Computer Vision [Cloud Computing for Data Analytics]	Е	3	3	25	75	100	50	50	
A4	Programming with Mangodb for Data Analytics	Е	3	3	25	75	100	50	50	
Subj	ects for Electives 2,5,									
B1	Data Mining Essentials for Data Analytics	Е	3	3	25	75	100	50	50	
B2	Latest Machine Learning Concepts & Tools for Data Analytics	E	3	3	25	75	100	50	50	

B3	Big Data Security	Е	3	3	25	75	100	50	50		
B4	Programming with Cassandra	Е	3	3	25	75	100	50	50		
Subj	ects for Electives 3,6							·			
C1	HADOOP and Data Analytics	Е	3	3	25	75	100	50	50		
C2	Storm for Data Analytics	Е	3	3	25	75	100	50	50		
C3	Spark for Data Analytics	Е	3	3	25	75	100	50	50		
C4	SPSS for Data Analytics	Е	3	3	25	75	100	50	50		
Subj	Subjects for Electives 7,8										
D1	Web Frameworks for Big Data Projects	Е	3	3	25	75	100	50	50		
D1	Real-Time Big Data Analytics	Е	3	3	25	75	100	50	50		
D2	Challenges and Research Issues in Big Data Projects	Е	3	3	25	75	100	50	50		
D4	Cloud Computing [from e-PG Pathshala] [Big Data in Computer Vision]	Е	3	3	25	75	100	50	50		
D4	Cloud Computing [from e-PG Pathshala]	E	3	3	25	75	100		50		

M.Sc DATA ANALYTICS DEGREE PROGRAMME C.SYLLABUS FOR M.Sc. in DATA ANALYTICS

SEMESTER I

LIST OF COURSES (For The Candidates Admitted From 2019-20 Onwards)

Sl. No.	Subject code	Course name
1.	NDACPA	Data Analytics (E-pathashala)
2.	NDAC11	Mathematics for Data Analytics
3.	NDAC12	Statistical Learning for Data Analytics
4.	NDAC13	No SQL Database Management
5.	NDAC14	Data Visualization for Analytics using R and Python
6.	NDAL11	NoSQL Database Management Laboratory
7.	NDAL12	Data Visualization for Analytics Laboratory using R and Python

NDACPA	Data Analytics	Category	L	Р	Т	Credit
	·	PE	4	0	0	4

Preamble

To get introduced to the basic concepts in Data analytics. To understand the basic processing, storage and programming models for Data Analytics. To learn the different phases of Data Analytics Project.

Prerequisite

• Advanced Microsoft Excel Operations

Course O	utcomes						
On the successful completion of the course, students will be able to							
Course O	utcomes	Bloom's Level					
CO1	Able to identify the scope of Data Analytics	Understanding					
	Project						
CO2	Able to define the basic hardware and programming	Apply					
	requirements needed for a Data Analytics Project.						
CO3	Able to plan the different phases of a Data Analytics	Understanding					
	Project						

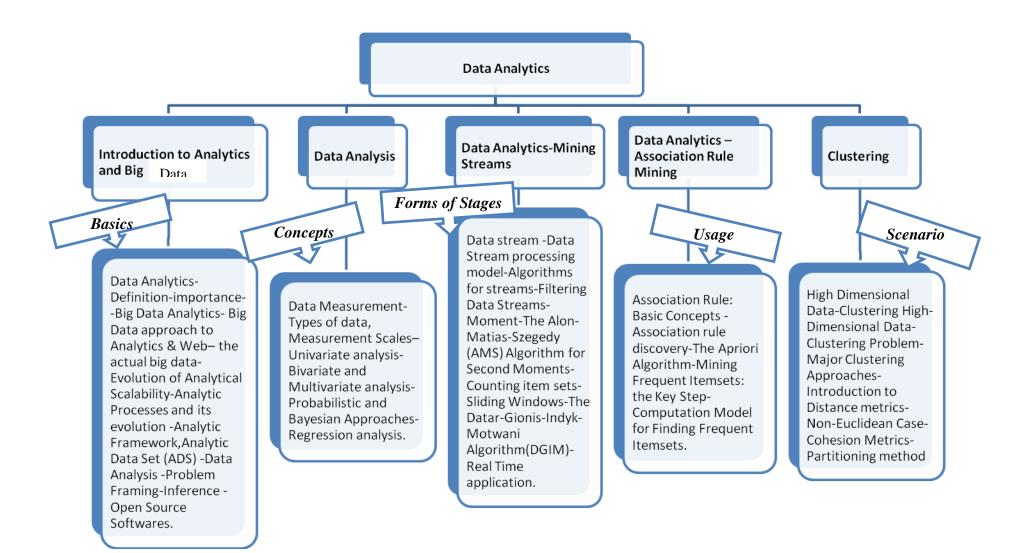
Mapping with Programme Outcomes

Cos	PSO1	PSO2	PSO3	PSO4	PSO5	PSO6
CO1	S			L		
CO2	М	S			L	
CO3		S	М			М

Assessment Pattern

Bloom's	Continuous	s Assessmen	Terminal			
Category				Examination (75)		
Remember	5	5	5	20		
Understand	1 10	10	10	20		
Apply	5	5	5	10		
Analyze	5	5	5	10		
Evaluate	0	0	0	5		
Create	0	0	0	0		

Concept Map



Syllabus

Unit I -Introduction to Analytics and Big Data: Data Analytics-Definition-importance--Big Data Analytics- Big Data approach to Analytics & Web- the actual big data-Evolution of Analytical Scalability-Analytic Processes and its evolution -Analytic Framework, Analytic Data Set (ADS) -Data Analysis -Problem Framing-Inference - Open Source Softwares. [11 hrs]

Unit II -Data Analysis : Data Measurement-Types of data, Measurement Scales– Univariate analysis-Bivariate and Multivariate analysis- Probabilistic and Bayesian Approaches-Regression analysis. [12 hrs]

Unit III -Data Analytics-Mining Streams: Data stream -Data Stream processing model-Algorithms for streams-Filtering Data Streams-Moment-The Alon-Matias-Szegedy (AMS) Algorithm for Second Moments-Counting item sets-Sliding Windows-The Datar-Gionis-Indyk-Motwani Algorithm(DGIM)-Real Time application. [14 hrs]

Unit IV -Data Analytics –Association Rule Mining: Association Rule: Basic Concepts -Association rule discovery-The Apriori Algorithm-Mining Frequent Item sets: the Key Step-Computation Model for Finding Frequent Item sets. [12 hrs]

Unit V -Clustering:High Dimensional Data-Clustering High-Dimensional Data-ClusteringProblem-Major Clustering Approaches-Introduction to Distance metrics-Non-Euclidean Case-
Cohesion Metrics-Partitioning method[11 hrs]

Total (60hrs)

Books/Web site

- 1. "A Guide to Big Data Analytics", Datameer.com.
- 2. Vignesh Prajapati, "Big Data Analytics with R and Hadoop", Packt Publications.
- 3. D. Dietrich, B.Heller, B.Yang, "Data Science and Big Data Analytics", EMC Education Services.
- 4. "Big Data Now", O'Reily Inc.
- 5. DeWitt, S. Madden, and M. Stonebraker, "A Comparison of Approaches to Large-Scale Data Analysis", SIGMOD Conference 2009.
- 6. <u>www.mercerindustries.com/wp-content/uploads/2015/02/Watson-Tutorial-Big-Data</u> Business-Analytics
- 7. www.researchgate.net/publication/273961581_Big_Data_analytics_with_applications
- 8. http://cs.ulb.ac.be/conferences
- 9. www.businessesgrow.com/2016/12/06/big-data-case-studies
- 10. <u>https://epgp.inflibnet.ac.in/ahl.php?csrno=7</u>

Course (Contents Coverage and Lecture Schedule	
S.No.	Торіс	No. of
		Lectures
1.	Introduction to Analytics and Big Data	1
1.1	Data Analytics-Definition-importance-Big Data Analytics	3
1.2	Big Data approach to Analytics & Web– the actual big data	2
1.3	Evolution of Analytical Scalability-Analytic Processes and its evolution	3
1.4	Analytic Framework, Analytic Data Set (ADS)	2
1.5	Data Analysis -Problem Framing	2
1.6	Inference - Open Source Softwares	2
2.	Data Analysis:	
2.1	Data Measurement-Types of data, Measurement Scales	3
2.2	Univariate analysis	2
2.3	Bivariate and Multivariate analysis	3
2.4	Probabilistic and Bayesian Approaches-Regression analysis	3
3.	Data Analytics-Mining Streams	
3.1	Data stream -Data Stream processing model	2
3.2	Algorithms for streams-Filtering Data Streams	2
3.3	Moment-The Alon-Matias-Szegedy (AMS) Algorithm for Second	3
	Moments	
3.4	Counting item sets-Sliding Windows	2
3.5	The Datar-Gionis-Indyk-Motwani Algorithm(DGIM)	2
3.6	Real Time application	2
4.	Data Analytics – Association Rule Mining	
4.1	Association Rule: Basic Concepts -Association rule discovery	3
4.2	The Apriori Algorithm- Mining Frequent Itemsets: the Key Step	3
4.3	Computation Model for Finding Frequent Itemsets.	2
5.	Clustering:	
5.1	High Dimensional Data-Clustering High-Dimensional Data	3
5.2	Clustering Problem-Major Clustering Approaches	3
5.3	Introduction to Distance metrics-Non-Euclidean Case	3
5.4	Cohesion Metrics-Partitioning method	2

NDAC11MATHEMATICS FOR DATA
ANALYTICSCategoryLPTCredit4004

Preamble

To understand the need of Mathematical concepts in the different stages of Data Analytics. To acquire knowledge in different Optimization and Linear Algebra concepts towards inference and prediction stages of Data Analytics. To acquire skills in a math processing tool.

Prerequisite

• Foundations of Mathematics

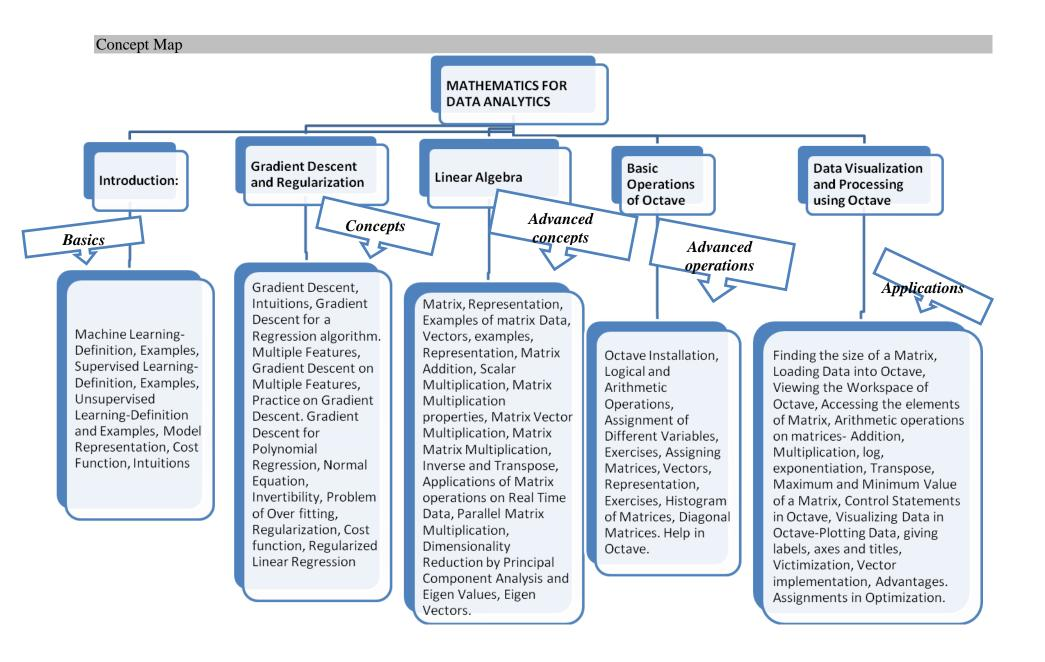
Course O	Course Outcomes				
On the su	ccessful completion of the course, students will be able	to			
Course O	utcomes	Bloom's Level			
CO1	Able to define the basic optimization and linear	Understanding			
	algebra concepts for prediction and inference				
CO2	Able to apply the right optimization technique at the	Apply			
	Predictive stage of a Data Analytics project.				
CO3	Able to acquire skills to program optimization and	Understanding			
	linear real world analytics problems in Octave.				

Mapping with Programme Outcomes

Cos	PSO1	PSO2	PSO3	PSO4	PSO5	PSO6
CO1	S					М
CO2	М				S	
CO3		S	М	L		

Assessment Pattern

Bloom's	Continuous Assessment Tests (25)			Terminal
Category				Examination (75)
Remember	5	5	5	20
Understand	10	10	10	20
Apply	5	5	5	10
Analyze	5	5	5	10
Evaluate	0	0	0	5
Create	0	0	0	0



Syllabus

UNIT I Introduction: Machine Learning-Definition, Examples, Supervised Learning-Definition, Examples, Unsupervised Learning-Definition and Examples, Model Representation, Cost Function, Intuitions. (12hrs)

UNIT II Gradient Descent and Regularization: Gradient Descent, Intuitions, Gradient Descent for a Regression algorithm. Multiple Features, Gradient Descent on Multiple Features, Practice on Gradient Descent. Gradient Descent for Polynomial Regression, Normal Equation, Invertibility, Problem of Over fitting, Regularization, Cost function, Regularized Linear Regression (10hrs)

UNIT III Linear Algebra: Matrix, Representation, Examples of matrix Data, Vectors, examples, Representation, Matrix Addition, Scalar Multiplication, Matrix Multiplication properties, Matrix Vector Multiplication, Matrix Matrix Multiplication, Inverse and Transpose, Applications of Matrix operations on Real Time Data, Parallel Matrix Multiplication, Dimensionality Reduction by Principal Component Analysis and Eigen Values, Eigen Vectors. (11hrs)

UNIT IV Basic Operations of Octave: Octave Installation, Logical and Arithmetic Operations, Assignment of Different Variables, Exercises, Assigning Matrices, Vectors, Representation, Exercises, Histogram of Matrices, Diagonal Matrices. Help in Octave. (13hrs)

UNIT V Data Visualization and Processing using Octave: Finding the size of a Matrix, Loading Data into Octave, Viewing the Workspace of Octave, Accessing the elements of Matrix, Arithmetic operations on matrices- Addition, Multiplication, log, exponentiation, Transpose, Maximum and Minimum Value of a Matrix, Control Statements in Octave, Visualizing Data in Octave-Plotting Data, giving labels, axes and titles, Victimization, Vector implementation, Advantages. Assignments in Optimization. (14hrs)

Total (60hrs)

Books:

- 2. Gene H.Golub, Charles F.Van Loan, "Matrix Computations", John Hopkins University Press.
- 3. https://skymind.ai/wiki/eigenvector

5. Gilbert Strang, "Linear Algebra and its Applications", Thomson Learning Inc., 4th Edition.

^{1.} Lectures of Professor Dr. Andrew Ng, Stanford University, Coursera.

^{4.} Randolf H. Reiss, B.S, "Eigen Values and Eigen Vectors in Data dimension Reduction for Regression", San Marcos, Texas.

Course C	ontents Coverage and Lecture Schedule	
S.No.	Торіс	No. of
		Lectures
1.	Introduction	
1.1	Machine Learning-Definition,	3
1.2	Supervised Learning-Definition, Examples,	3
1.3	Unsupervised Learning-Definition and Examples	3
1.4	Model Representation, Cost Function, Intuitions.	3
2.	Gradient Descent and Regularization	
2.1	Gradient Descent, Intuitions, Gradient Descent for a Regression algorithm.	3
2.2	Multiple Features, Gradient Descent on Multiple Features, Practice on Gradient Descent	3
2.3	Gradient Descent for Polynomial Regression, Normal Equation	3
2.4	Invertibility, Problem of Over fitting, Regularization, Cost function, Regularized Linear Regression	3
3.	Linear Algebra:	
3.1	Matrix, Representation, Examples of matrix Data, Vectors, examples, Representation, Matrix Addition,	
3.2	Scalar Multiplication, Matrix Multiplication properties, Matrix Vector Multiplication,	3
3.3	Matrix Matrix Multiplication, Inverse and Transpose, Applications of Matrix operations on Real Time Data,	3
3.4	Parallel Matrix Multiplication, Dimensionality Reduction by Principal Component Analysis and Eigen Values, Eigen Vectors.	3
4.	Basic Operations of Octave	
4.1	Octave Installation, Logical and Arithmetic Operations, Assignment of Different Variables,	3
4.2	Exercises, Assigning Matrices, Vectors, Representation, Exercises, Histogram of Matrices, Diagonal Matrices. Help in Octave.	3
5.	Data Visualization and Processing using Octave:	
5.1	Finding the size of a Matrix, Loading Data into Octave, Viewing the Workspace of Octave,	3
5.2	Accessing the elements of Matrix, Arithmetic operations on matrices- Addition, Multiplication, log, exponentiation	3
5.3	Transpose, Maximum and Minimum Value of a Matrix, Control Statements in Octave,	3
5.4	Visualizing Data in Octave-Plotting Data, giving labels, axes and titles,	3
5.5	Victimization, Vector implementation, Advantages. Assignments in Optimization.	2

NDAC12STATISTICAL LEARNING
FOR DATA ANALYTICSCategoryLPTCredit4004

Preamble

To understand the need of Statistical concepts in the different stages of Data Analytics. To acquire knowledge in different Descriptive, Inferential and Predictive concepts for relevant stages of Data Analytics. To acquire skills in using the right technique at the right stage of Data Analytics.

Prerequisite

• Basic Statistics

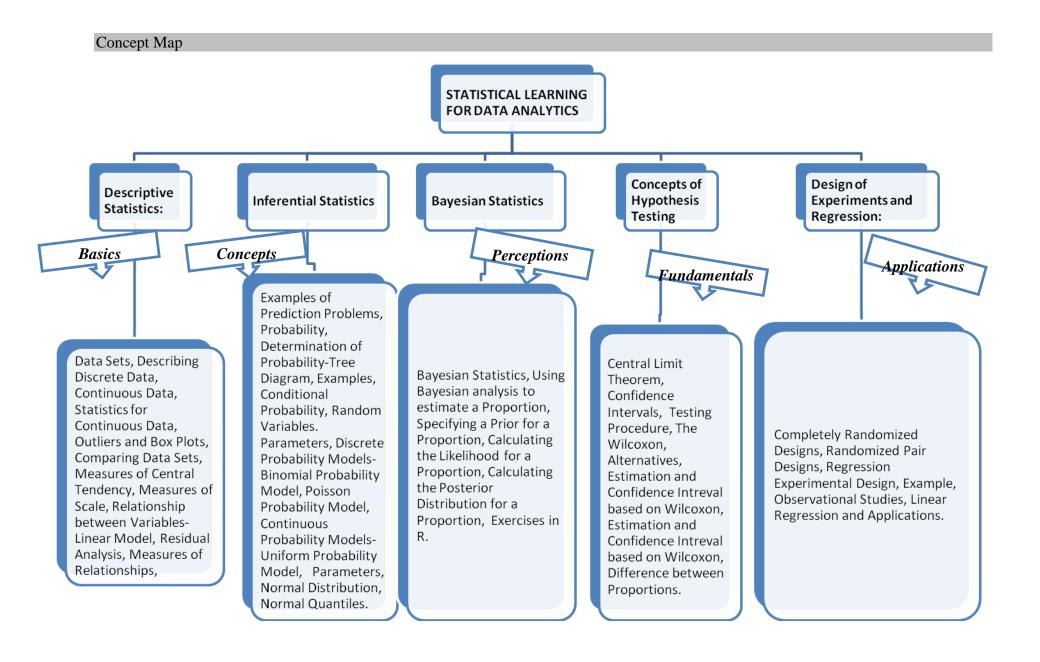
Course O	utcomes	
On the su	ccessful completion of the course, students will be able	to
Course O	utcomes	Level
CO1	Able to define the Descriptive, Inferential and	Understanding
	Predictive concepts for relevant stages of Data	
	Analytics	
CO2	Able to apply the right statistical technique right	Apply
	stage of a Data Analytics project	

Mapping with Programme Outcomes

Cos	PSO1	PSO2	PSO3	PSO4	PSO5	PSO6
CO1	S	М		М	М	
CO2		М	S			L

Assessment Pattern

Category	Continuous Assessment Tests (25)			Terminal
				Examination (75)
Remember	5	5	5	20
Understand	10	10	10	20
Apply	5	5	5	10
Analyze	5	5	5	10
Evaluate	0	0	0	5
Create	0	0	0	0



Syllabus

UNIT I Descriptive Statistics: Data Sets, Describing Discrete Data, Continuous Data, Statistics for Continuous Data, Outliers and Box Plots, Comparing Data Sets, Measures of Central Tendency, Measures of Scale, Relationship between Variables- Linear Model, Residual Analysis, Measures of Relationships, (12hrs)

UNIT II Inferential Statistics: Examples of Prediction Problems, Probability, Determination of Probability-Tree Diagram, Examples, Conditional Probability, Random Variables. Parameters, Discrete Probability Models-Binomial Probability Model, Poisson Probability Model, Continuous Probability Models-Uniform Probability Model, Parameters, Normal Distribution, Normal Quantiles. (10hrs)

UNIT III Bayesian Statistics: Bayesian Statistics, Using Bayesian analysis to estimate a Proportion, Specifying a Prior for a Proportion, Calculating the Likelihood for a Proportion, Calculating the Posterior Distribution for a Proportion, Exercises in R. (11hrs)

UNIT IV Concepts of Hypothesis Testing: Central Limit Theorem, Confidence Intervals, Testing Procedure, The Wilcoxon, Alternatives, Estimation and Confidence Interval based on Wilcoxon, Estimation and Confidence Interval based on Wilcoxon, Difference between Proportions. (13hrs)

UNIT V Design of Experiments and Regression: Completely Randomized Designs, Randomized Pair Designs, Regression Experimental Design, Example, Observational Studies, Linear Regression and Applications. (14hrs)

Total (60hrs)

Books:

1. A.Abebe, J.Daniels, J.W.Macean, Statistics and Data Analytics", Statistical Computation Lab, Western Michigan University, Kalamazoo.

2. Avril Coghlan,"A little Book for R using Bayesian Statistics", Wellcome Trust Sanger Institute, U.K.

3. "Kickstarting R"- cran.r-project.org/doc/contrib/Lemon-kickstart.

4. "Introduction to R" -cran.r-project.org/doc/manuals/R-intro.html.

- 5. "Bayesian Statistics" (product code M249/04) by the Open University, available from the Open University Shop.
- 6. Jim Albert, "Bayesian Computation with R".

7. Trevor Hasti, Robert Tibshirani, Jerome Friedman,"Data Mining, Inference and Statistics", 2nd Edition, Springer Series in Statistics.

S.No.	Торіс	No. of
		Lectures
1.	Descriptive Statistics:	
1.1	Data Sets, Describing Discrete Data	3
1.2	Continuous Data, Statistics for Continuous Data, Outliers and	3
	Box Plots, Comparing Data Sets	
1.3	Measures of Central Tendency, Measures of Scale, Relationship between Variables	3
1.4	Linear Model, Residual Analysis, Measures of Relationships	2
2.	Inferential Statistics	
2.1	Examples of Prediction Problems, Probability, Determination of Probability-Tree Diagram	3
2.2	Examples, Conditional Probability, Random Variables. Parameters,	3
2.3	Discrete Probability Models-Binomial Probability Model, Poisson Probability Model	3
2.4	Continuous Probability Models-Uniform Probability Model, Parameters, Normal Distribution, Normal Quantiles.	1
3.	Bayesian Statistics	
3.1	Bayesian Statistics, Using Bayesian analysis to estimate a	3
511	Proportion,	5
3.2	Specifying a Prior for a Proportion, Calculating the Likelihood for a Proportion,	3
3.3	Calculating the Posterior Distribution for a Proportion, Exercises in R	2
4.	Concepts of Hypothesis Testing	
4.1	Central Limit Theorem, Confidence Intervals, Testing Procedure	3
4.2	The Wilcoxon, Alternatives, Estimation and Confidence Intreval based on Wilcoxon	3
4.3	Estimation and Confidence Intreval based on Wilcoxon, Difference between Proportions.	3
5.	Design of Experiments and Regression	
5.1	Completely Randomized Designs	3
5.2	Randomized Pair Designs, Regression Experimental Design,	3
5.2	Example,	5
5.3	Observational Studies, Linear Regression and Applications	3

Course Contents Coverage and Lecture Schedule

NDAC13	NOSQL DATABASE	Category	L	Р	Т	Credit
	MANAGEMENT	PE	4	0	0	4

Preamble

To understand the basics of Database Management. To establish the need for NoSQL Databases in Big Data Analytics. To understand the different types of NoSql databases and their uses.

Prerequisite

• Basics of database , MS Access

Course Ou	Course Outcomes				
On the suc	ccessful completion of the course, students will be able to				
Course Ou	itcomes	Bloom's Level			
CO1	Able to define the basic concepts of Databases	Understanding			
CO2	Able to identify the scope of NoSql Databases, advantages	Apply			
	over conventional Databases.				
CO3	Able to identify the right kind of NoSql Database for the right	Apply			
	purpose while doing a Big Data Analytivs project.				
CO4	Able to work with a particular NoSql tool.	Apply			

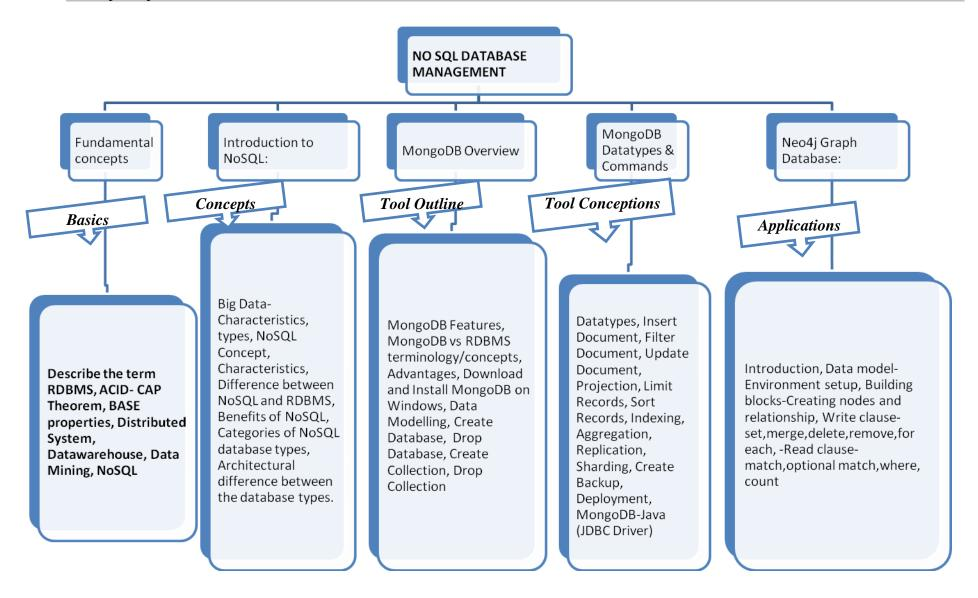
Mapping with Programme Outcomes

Cos	PSO1	PSO2	PSO3	PSO4	PSO5	PSO6
CO1		S				
CO2	S	М	S			
CO3						L
CO4			S			

Assessment Pattern

Bloom's Category	Continuous Assessment Tests (25)		Terminal	
			Examination (75)	
Remember	5	5	5	20
Understand	10	10	10	20
Apply	5	5	5	10
Analyze	5	5	5	10
Evaluate	0	0	0	5
Create	0	0	0	0

Concept Map



Syllabus

UNIT I Fundamental concepts: Describe the term RDBMS, ACID- CAP Theorem, BASE properties, Distributed System, Data warehouse, Data Mining, NoSQL (10hrs)

UNIT II Introduction to NoSQL: Big Data- Characteristics, types, NoSQL Concept, Characteristics, Difference between NoSQL and RDBMS, Benefits of NoSQL, Categories of NoSQL database types, Architectural difference between the database types. (11hrs)

UNIT III MongoDB Overview: MongoDB Features, MongoDB vs RDBMS terminology/concepts, Advantages, Download and Install MongoDB on Windows, Data Modelling, Create Database, Drop Database, Create Collection, Drop Collection (**14hrs**)

UNIT IV MongoDB Datatypes & Commands: Data types, Insert Document, Filter Document, Update Document, Projection, Limit Records, Sort Records, Indexing, Aggregation, Replication, Sharding, Create Backup, Deployment, MongoDB-Java (JDBC Driver) (13hrs)

UNIT V Neo4j Graph Database: Introduction, Data model-Environment setup, Building blocks-Creating nodes and relationship, Write clause-set, merge, delete, remove, for each, -Read clause-match, optional match, where, count. (12hrs)

Total (60hrs)

Books:

1. eXist: A NoSQL Document Database and Application Platform by Erik Siegel, Adam Retter,

O'Reilly Media, 2014, ISBN: 978-1-44933-710-0

2. Professional NoSQL, Shashank Tiwari, Wrox-2011, ISBN: 047094224X,9780470942246

3. The Definitive Guide to MongoDB: The NoSQL Database for Cloud and Desktop Computing,

Eelco Plugge, DUPTim Hawkins, Peter Membrey, Apress, 2010, ISBN:

1430230517,9781430230519

4. https://www.tutorialspoint.com/neo4j/neo4j_data_model.htm

S.No.	Торіс	No. of Lectures
1	Fundamental concepts	
1.1	Describe the term RDBMS, ACID- CAP Theorem, BASE properties,	3
1.2	Distributed System, Datawarehouse, Data Mining, NoSQL	3
2	Introduction to NoSQL	
2.1	Big Data- Characteristics, types, NoSQL Concept, Characteristics	3
2.2	Difference between NoSQL and RDBMS, Benefits of NoSQL,	3
2.3	Categories of NoSQL database types, Architectural difference between the database types.	3
3	MongoDB Overview	
3.1	MongoDB Features, MongoDB vs RDBMS terminology/concepts	3
3.2	Advantages, Download and Install MongoDB on Windows,	2
3.3	Data Modelling, Create Database, Drop Database, Create Collection, Drop Collection	3
4	MongoDB Datatypes & Commands	
4.1	Datatypes, Insert Document, Filter Document, Update Document,)	3
4.2	Projection, Limit Records, Sort Records, Indexing, Aggregation,	3
4.3	Replication, Sharding, Create Backup, Deployment, MongoDB- Java (JDBC Driver	3
5.	Neo4j Graph Database	
5.1	Introduction, Data model-Environment setup, Building blocks- Creating nodes and relationship,	3
5.2	Write clause-set,merge,delete,remove,for each, -	3
5.3	Read clause-match, optional match, where, count.	3

NDAC14DATA VISUALIZATION
USING R AND PYTHONCategoryLPTCredit4004

Preamble

To understand the basic concepts of Data Visualization. To understand the need for Data Visualization. To acquire skills in working with R and Python tools for Visualization.

Prerequisite

• Basic scientific graphs, charts

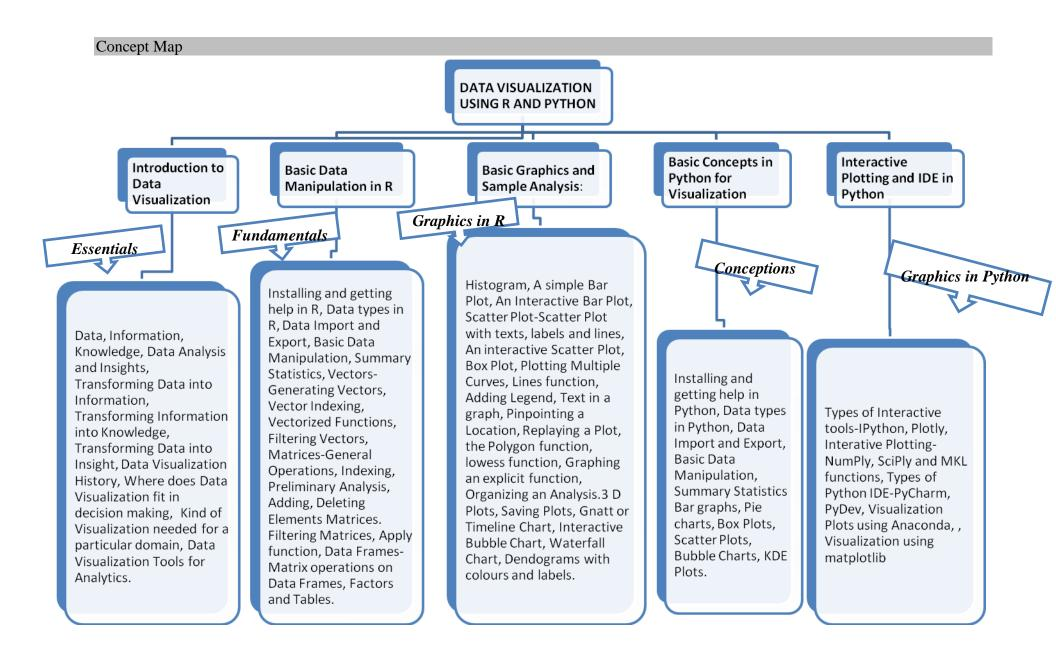
Course Ou	Course Outcomes						
On the suc	On the successful completion of the course, students will be able to						
Course Ou	Course Outcomes Bloom's Level						
CO1	Able to identify the need for data Visualization in Data	Understanding					
	Analytics.						
CO2	Able to identify a right tool for Data Visualization based on	Apply					
	the Data Analytics Problem.						
CO3	CO3 Able to identify the right visualization technique to obtain						
	information, knowledge and insight from particular Data-set.						
CO4	Able to execute Visualization tasks in R and Python Apply						
CO5	CO5 Gain confidence in using any Visualization tool Understanding						

Mapping with Programme Outcomes

0						
Cos	PSO1	PSO2	PSO3	PSO4	PSO5	PSO6
CO1		S				
CO2	S			L		
CO3		S	S			
CO4					М	
CO5		S	S			М

Assessment Pattern

Bloom's Category	Continuous Assessment Tests (25)		Terminal	
				Examination (75)
Remember	5	5	5	20
Understand	10	10	10	20
Apply	5	5	5	10
Analyze	5	5	5	10
Evaluate	0	0	0	5
Create	0	0	0	0



Syllabus

UNIT 1: Introduction to Data Visualization: Data, Information, Knowledge, Data Analysis and Insights, Transforming Data into Information, Transforming Information into Knowledge, Transforming Data into Insight, Data Visualization History, Where does Data Visualization fit in decision making, Kind of Visualization needed for a particular domain, Data Visualization Tools for Analytics. (10hrs)

UNIT II: Basic Data Manipulation in R: Installing and getting help in R, Data types in R, Data Import and Export, Basic Data Manipulation, Summary Statistics, Vectors-Generating Vectors, Vector Indexing, Vectorized Functions, Filtering Vectors, Matrices-General Operations, Indexing, Preliminary Analysis, Adding, Deleting Elements Matrices. Filtering Matrices, Apply function, Data Frames-Matrix operations on Data Frames, Factors and Tables. (11hrs)

UNIT III Basic Graphics and Sample Analysis: Histogram, A simple Bar Plot, An Interactive Bar Plot, Scatter Plot-Scatter Plot with texts, labels and lines, An interactive Scatter Plot, Box Plot, Plotting Multiple Curves, Lines function, Adding Legend, Text in a graph, Pinpointing a Location, Replaying a Plot, the Polygon function, lowess function, Graphing an explicit function, Organizing an Analysis.3 D Plots, Saving Plots, Gnatt or Timeline Chart, Interactive Bubble Chart, Waterfall Chart, Dendograms with colours and labels. (14hrs)

UNIT IV Basic Concepts in Python for Visualization: Installing and getting help in Python, Data types in Python, Data Import and Export, Basic Data Manipulation, Summary Statistics Bar graphs, Pie charts, Box Plots, Scatter Plots, Bubble Charts, KDE Plots. (12hrs)

UNIT V Interactive Plotting and IDE in Python: Types of Interactive tools-IPython, Plotly, Interative Plotting-NumPly, SciPly and MKL functions, Types of Python IDE-PyCharm, PyDev, Visualization Plots using Anaconda, Visualization using matplotlib (13hrs)

Total (60hrs)

Books:

- 1. Kirthi Raman, "Mastering Python Data Visualization", Packt Publishing Ltd., UK.
- 2. Atmajithsingh Gohil, "R Data Visualizing Codebook", Packt PublishingLtd., UK.
- Brian S. Everitt and Torsten Hothorn, "A Handbook of Statistical Analyses Using R", 2nd Edition, Tayor and Francis Group.
- 4. Normann Mattloff, "The Art of R Programming", No Starch Press, San Fransisco.
- 5. Chambers, J. M. (1998), "Programming with Data", New York, USA: Springer.
- 6. Meyer, D., Zeileis, A., Karatzoglou, A., and Hornik, K. (2006), "Visualizing Categorical Data", URL http://CRAN.R-project.org, R package version 0.9-91.
- Avril Coglan, "A Little Book of R for Time Series" Wellcome Trust Sanger Institute, U.K.

S.No.	Торіс	No. of Lectures
1.	Introduction to Data Visualization	
1.1	Data, Information, Knowledge, Data Analysis and Insights,	3
1.2	Transforming Data into Information, Transforming Information into Knowledge,	3
1.3	Transforming Data into Insight, Data Visualization History, Where does Data Visualization fit in decision making	2
1.4	Kind of Visualization needed for a particular domain,	3
1.5	Data Visualization Tools for Analytics.	3
2.	Basic Data Manipulation in R	
2.1	Installing and getting help in R, Data types in R, Data Import and Export,	3
2.2	Basic Data Manipulation, Summary Statistics, Vectors- Generating Vectors,	3
2.3	Vector Indexing, Vectorized Functions, Filtering Vectors, Matrices-General Operations, Indexing, Preliminary Analysis, Adding, Deleting Elements	3
2.4	Matrices. Filtering Matrices, Apply function, Data Frames-Matrix operations on Data Frames, Factors and Tables.	3
3.	Basic Graphics and Sample Analysis	
3.1	Histogram, A simple Bar Plot, An Interactive Bar Plot, Scatter Plot-Scatter Plot with texts, labels and lines,	3
3.2	An interactive Scatter Plot, Box Plot, Plotting Multiple Curves, Lines function, Adding Legend, Text in a graph, Pinpointing a Location,.	2
3.3	Replaying a Plot, the Polygon function, lowess function, Graphing an explicit function, Organizing an Analysis.	2
3.4	3 D Plots, Saving Plots, Gnatt or Timeline Chart, Interactive Bubble Chart, Waterfall Chart, Dendograms with colours and labels	3
4.	Basic Concepts in Python for Visualization	
4.1	Installing and getting help in Python, Data types in Python, Data Import and Export,	3
4.2	Basic Data Manipulation, Summary Statistics Bar graphs, Pie charts, Box Plots, Scatter Plots, Bubble Charts, KDE Plots.	3
5.	Interactive Plotting and IDE in Python	
5.1	Types of Interactive tools-IPython, Plotly, Interative Plotting- NumPly, SciPly and MKL functions,	3
5.2	Types of Python IDE-PyCharm, PyDev,	3
5.3	Visualization Plots using Anaconda, Visualization using matplotlib	3

Course Contents Coverage and Lecture Schedule

NDAL11		NO SQL DATABASE MANAGEMENT LABORATORY			
	E	xercises to improve your NoSQL Database Management skills			
1. Design at least 10 SQL queries for suitable database application using SQL D		esign at least 10 SQL queries for suitable database application using SQL DML			
	S	tatements: Insert, Select, Update, Delete Clauses using distinct, count, aggregatio			
	2. 1	mplement database with suitable example using MongoDB.			
	3. Ir	nplement all basic operations [create, drop database and collection].			
	4.]	mplement the basic operations in collection [insert, delete, update].			
	5. 1	Use MongoDB to process semi structured/unstructured data collections.			
	6.	Aggregation and indexing with suitable example using MongoDB.			
	7. 1	ndexing and querying with MongoDB using suitable example.			
	8. (Connectivity with MongoDB using any Java application.			
	9. (Create and delete node, relationship, index using Neo4j.			
	10. l	mplement write [set, merge, delete, remove, for each] clause using Neo4j			
	11. 1	mplement read [match, optional match, where, count] clause using Neo4j			

NDAL12 DATA VISUALIZATION AND ANALYTICS LABORATORY USING R AND PYTHON

R and Python Programming Exercises

- 1. Software and Package Installation Steps.
- 2. Loading different kinds of data formats.
- 3. Using functions to find statistics of Data.
- 4. Exercises to work with Vectors and Matrices.
- 5. Selecting the right plot for a particular Data Set.
- 6. Scatter plot exercises with Text, Labels, Lines and Connecting Points.
- 7. Interactive Scatter Plots.
- 8. Relationship between two Continuous variables of a Dataset using Scatter Plot
- 9. Plotting categorical variables using different Bar Plots.
- 10. Interactive Bar Plots.
- 11. Histograms, merging Histograms.
- 12. Inferring from different Visualizations for possible predictions.
- 13. Comparing different datasets using suitable visualization technique.

SEMESTER II LIST OF COURSES (For The Candidates Admitted From 2019-20 Onwards)

Sl. No.	Subject code	Course name
1.		Supportive Course
2.	NDAC21	Machine Learning
3.	NDAC22	Descriptive and Discovery Analytics
4.		Elective 1
5.		Elective 2
6.		Elective 3
7.	NDAL21	Machine Learning Laboratory
8.	NDAL22	Descriptive and Discovery Analytics Laboratory

DESCRIPTIVE AND DISCOVERYCategoryNDAC 22ANALYTICSPE

Preamble

To get the knowledge of descriptive analytics and its role in future data, acquire knowledge in different Descriptive and Discovery analytics concepts, get the idea of which model to apply for descriptive and discovery analytics.

Credit

4

L P

4

0

Prerequisite

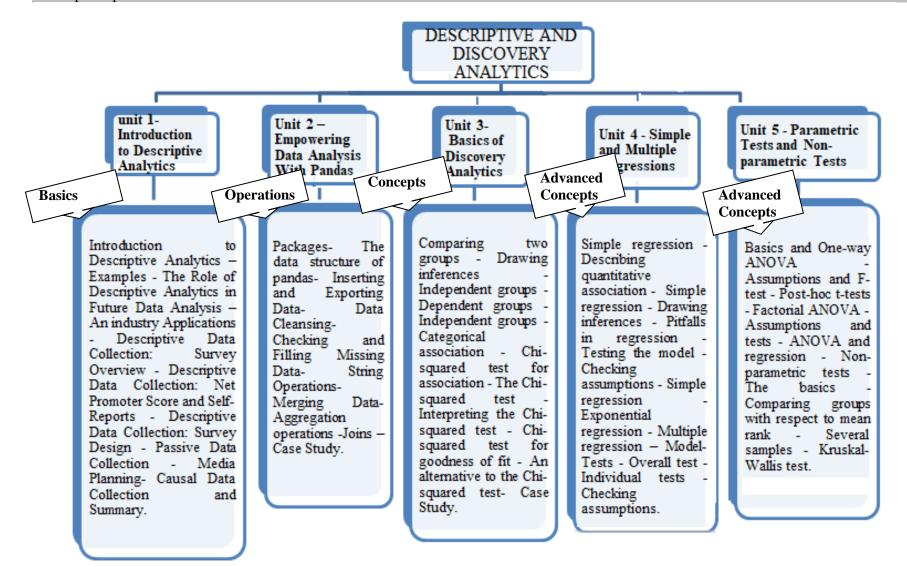
Statistical Learning for Data Analytics (Basics of Descriptive Statistics)

Course Ou	Course Outcomes					
On the suc	ccessful completion of the course, students will be able	to				
Course Ou	itcomes	Level				
CO1	Able to identify the scope, role and application of	Understanding				
	Descriptive Analytics.					
CO2	Able to handle raw data using Python.	Apply				
CO3	Able to understand various descriptive and	Understand				
	discovery analytics techniques.					
CO4	Able to identify the right kind of analytics model for	Apply				
	the right purpose while doing a Data Analytics					
	project.					

Mapping with Programme Outcomes

 rogramme outcomes						
Cos	PSO1	PSO2	PSO3	PSO4	PSO5	PSO6
CO1	S	М	S			
CO2	Μ					
CO3		Μ	L			
CO4					М	L

Category	Continuous Assessment Tests (25)			Terminal
				Examination (75)
Remember	5	5	5	20
Understand	10	10	10	20
Apply	5	5	5	10
Analyze	5	5	5	10
Evaluate				5
Create				



Unit 1 - Introduction to Descriptive Analytics Introduction to Descriptive Analytics – Examples - The Role of Descriptive Analytics in Future Data Analysis – An industry Applications - Descriptive Data Collection: Survey Overview - Descriptive Data Collection: Net Promoter Score and Self-Reports - Descriptive Data Collection: Survey Design - Passive Data Collection - Media Planning- Causal Data Collection and Summary. (14hrs)

Unit 2 – Empowering data analysis with pandas Packages- The data structure of pandas-Inserting and Exporting Data- Data Cleansing- Checking and Filling Missing Data- String Operations- Merging Data- Aggregation operations -Joins – Case Study. (11hrs)

Unit 3 – Basics of Discovery Analytics Comparing two groups - Drawing inferences - Independent groups - Dependent groups - Independent groups - Categorical association - Chi-squared test for association - The Chi-squared test - Interpreting the Chi-squared test - Chi-squared test for goodness of fit - An alternative to the Chi-squared test- Case Study.(**13hrs**)

Unit 4 - Simple and Multiple Regressions Simple regression - Describing quantitative association - Simple regression - Drawing inferences - Pitfalls in regression - Testing the model - Checking assumptions - Simple regression - Exponential regression - Multiple regression - Model- Tests - Overall test - Individual tests - Checking assumptions. (12hrs)

Unit 5 - Parametric Tests and Non-parametric Tests Basics and One-way ANOVA - Assumptions and F-test - Post-hoc t-tests - Factorial ANOVA - Assumptions and tests - ANOVA and regression - Non-parametric tests - The basics - Comparing groups with respect to mean rank - Several samples - Kruskal-Wallis test. (10hrs)

Total (60hrs)

References:

- 1. <u>https://www.coursera.org/learn/wharton-customer-analytics</u>
- 2. <u>http://www.dataversity.net/fundamentals-descriptive-analytics</u>
- 3. Samir Madhavan, "Mastering Python for Data Science", Packt, 2015.
- 4. <u>https://www.coursera.org/learn/inferential-statistics</u>

Sl.No.	Торіс	No. of Lectures
1	Introduction to Descriptive Analytics	
1.1		
1.2	The Role of Descriptive Analytics in Future Data Analysis – An industry Applications	1
1.3	Descriptive Data Collection: Survey Overview - Descriptive	2
1.5	Data Collection: Net Promoter Score and Self-Reports	2
1.4	Descriptive Data Collection: Survey Design	2
1.5	Passive Data Collection, Media Planning	2
1.6	Causal Data Collection and Summary	1
2	Empowering data analysis with pandas	
2.1	Packages	1
2.2	The data structure of pandas	1
2.3	Inserting and Exporting Data	1
2.4	Data Cleansing	1
2.5	Checking and Filling Missing Data	1
2.6	String Operations	1
2.7	Merging Data- Aggregation operations -	2
2.8	Joins – Case Study.	1
3	Basics of Discovery Analytics	
3.1	Comparing two groups - Drawing inferences	2
3.2	Independent groups - Dependent groups	1
3.3	Categorical association - Chi-squared test for association	1
3.4	The Chi-squared test - Interpreting the Chi-squared test	2
3.5	Chi-squared test for goodness of fit	2
3.6	An alternative to the Chi-squared test- Case Study	2
4	Simple and Multiple Regressions	·
4.1	Simple regression - Describing quantitative association	1
4.2	Simple regression - Drawing inferences	2
4.3	Pitfalls in regression - Testing the model	2
4.4	Checking assumptions	1
4.5	Simple regression - Exponential regression	2
4.6	Multiple regression – Model	2
4.7	Tests - Overall test	2
4.8	Individual tests - Checking assumptions	2
5	Parametric Tests and Non-parametric Tests	
5.1	Basics and One-way ANOVA	1
5.2	Assumptions and F-test	1
5.3	Post-hoc t-tests - Factorial ANOVA	
5.4	Assumptions and tests, ANOVA and regression	
5.5	Non-parametric tests	1
5.6	The basics- Comparing groups with respect to mean rank	2
5.7	Several samples - Kruskal-Wallis test	2

NDAC21MACHINE LEARNINGCategoryLPCreditPE404

Preamble

To know the importance of Machine Learning, to learn basic Machine learning algorithms, and to understand how to apply the learning algorithms for various prediction problems.

Prerequisite

Introduction to data analytics

Course Outcomes

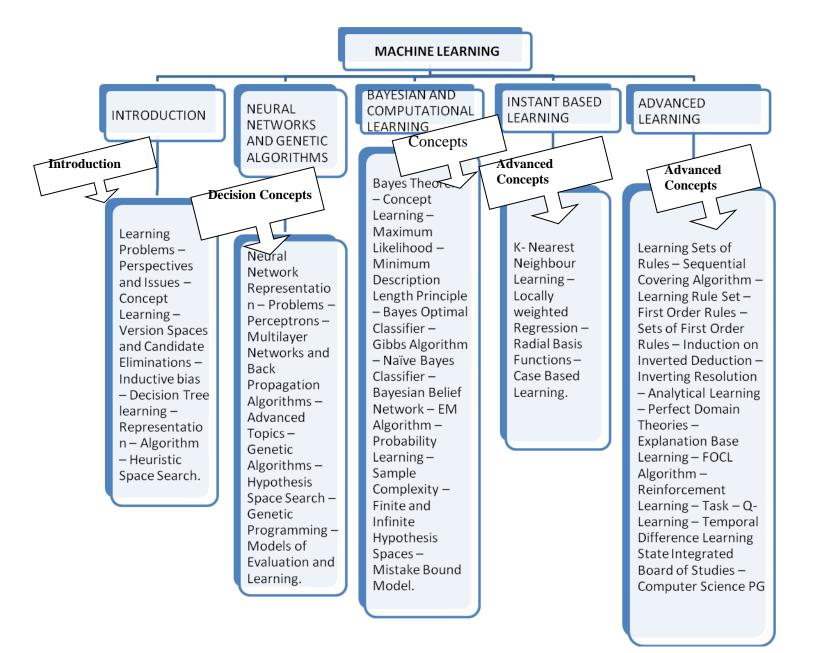
On the successful completion of the course, students will be able to

Course Ou	itcomes	Level
CO1	Know the importance of Machine Learning	Understanding
CO2	Learn basic Machine learning algorithms	Understanding
CO3	Understand how to apply the learning algorithms for various prediction problems	Apply

Mapping with Programme Outcomes

Cos	PSO1	PSO2	PSO3	PSO4	PSO5	PSO6
CO1	S	S	М	L	S	L
CO2	S	S	М	L	S	L
CO3	М	S	М	L	S	М

Category	Continuous	s Assessmen	Terminal	
				Examination (75)
Remember	5	5	5	20
Understand	10	10	10	20
Apply	5	5	5	10
Analyze	5	5	5	10
Evaluate				5
Create				



UNIT I - INTRODUCTION : Learning Problems – Perspectives and Issues – Concept Learning – Version Spaces and Candidate Eliminations – Inductive bias – Decision Tree learning – Representation – Algorithm – Heuristic Space Search. (12hrs)

UNIT II NEURAL NETWORKS AND GENETIC ALGORITHMS :Neural Network Representation – Problems – Perceptrons – Multilayer Networks and Back Propagation Algorithms – Advanced Topics – Genetic Algorithms – Hypothesis Space Search – Genetic Programming – Models of Evaluation and Learning. (12hrs)

UNIT III BAYESIAN AND COMPUTATIONAL LEARNING : Bayes Theorem – Concept Learning – Maximum Likelihood – Minimum Description Length Principle – Bayes Optimal Classifier – Gibbs Algorithm – Naïve Bayes Classifier – Bayesian Belief Network – EM Algorithm – Probability Learning – Sample Complexity – Finite and Infinite Hypothesis Spaces – Mistake Bound Model. (14hrs)

UNIT IV INSTANT BASED LEARNING : K- Nearest Neighbour Learning – Locally weightedRegression – Radial Basis Functions – Case Based Learning.(10hrs)

UNIT V ADVANCED LEARNING : Learning Sets of Rules – Sequential Covering Algorithm – Learning Rule Set – First Order Rules – Sets of First Order Rules – Induction on Inverted Deduction – Inverting Resolution – Analytical Learning – Perfect Domain Theories – Explanation Base Learning – FOCL Algorithm – Reinforcement Learning – Task – Q-Learning – Temporal Difference Learning State Integrated Board of Studies – Computer Science PG (12hrs)

Total (60hrs)

TEXT BOOK

1. Tom M. Mitchell, —Machine Learning, McGraw-Hill Education (India) Private Limited, 2013.

REFERENCES

1. EthemAlpaydin, —Introduction to Machine Learning (Adaptive Computation and Machine Learning), The MIT Press 2004.

2. Stephen Marsland, —Machine Learning: An Algorithmic Perspective, CRC Press, 2009.

3. Michael Affenzeller, Stephan Winkler, Stefan Wagner, Andreas Beham, "Genetic Algorithms and Genetic Programming", CRC Press Taylor and Francis Group

Course C	ontents and Lecture Schedule	
S.No.	Topic	No. of Lectures
1.	INTRODUCTION	
1.1	Learning Problems – Perspectives and Issues	2
1.2	Concept Learning – Version Spaces and Candidate Eliminations	2
1.3	Inductive bias – Decision Tree learning	2
1.4	Representation – Algorithm	2
1.5	Heuristic Space Search	1
2.	NEURAL NETWORKS AND GENETIC ALGORITHMS	
2.1	Neural Network Representation – Problems–	2
2.2	Perceptrons – Multilayer Networks and Back Propagation Algorithms	2
2.3	Advanced Topics – Genetic Algorithms	3
2.4	Hypothesis Space Search – Genetic Programming	2
2.5	Models of Evaluation and Learning.	2
3.	BAYESIAN AND COMPUTATIONAL LEARNING :	
3.1	Bayes Theorem – Concept Learning – Maximum Likelihood	2
3.2	Minimum Description Length Principle – Bayes Optimal Classifier	3
3.3	Gibbs Algorithm – Naïve Bayes Classifier – Bayesian Belief Network	3
3.4	EM Algorithm – Probability Learning – Sample Complexity	3
3.5	Finite and Infinite Hypothesis Spaces – Mistake Bound Model.	3
4.	INSTANT BASED LEARNING	·
4.1	K- Nearest Neighbour Learning	2
4.2	Locally weighted Regression	2
4.3	Radial Basis Functions	2
4.4	Case Based Learning	2
5	ADVANCED LEARNING	
5.1	Learning Sets of Rules – Sequential Covering Algorithm	2
5.2	Learning Rule Set – First Order Rules	2
5.3	Sets of First Order Rules – Induction on Inverted Deduction	3
5.4	Inverting Resolution – Analytical Learning – Perfect Domain Theories	3
5.5	Explanation Base Learning – FOCL Algorithm	3
5.6	Reinforcement Learning – Task – Q-Learning	2
5.7	Temporal Difference Learning State Integrated Board of Studies – Computer Science PG	2

NDAL21 - MACHINE LEARNING LABORATORY

Lab Exercises using Python and R

1. Working with Python-Tutorials

2. Working with R- tutorials

3. Understanding Machine Learning Problems, Training Dataset, Test Data Set.

4. Execute Linear Regression in Python and R using suitable Training and Testing data set for predicting the cost of a flat.

5. Execute Logistic Regression in Python and R using suitable Training and Testing data to predict discrete outputs.

6. Execute Decision trees in Python and R using suitable Training and Testing data set for making suitable predictions.

7. Execute Support Vector Machine in Python and R using suitable Training and Testing data set for making suitable predictions.

8. Execute K means clustering in Python and R using suitable Training and Testing data set for making suitable predictions.

References:

1.https://www.youtube.com/watch?v=2uCXIbkbDSE

2. https://www.youtube.com/watch?v=eDrhZb2onWY

3.https://www.analyticsvidhya.com/blog/2017/09/common-machine-learning-algorithms/ 4.https://www.analyticsvidhya.com/blog/2016/04/complete-tutorial-tree-based-modelingscratch-in-python/#one

5. https://www.analyticsvidhya.com/blog/2014/10/support-vector-machine-simplified/

NDAL22-DESCRIPTIVE AND DISCOVERY ANALYTICS LABORATORY USING PYTHON

Python Programming Exercises

- 1. Write a program to import and export data files of different data format.
- 2. Write a program to apply your own or another library's functions to Pandas objects.
- 3. Write a program to identify and handle missing data values
- 4. Write a program for data normalization
- 5. Write a program to convert common standard data format.
- 6. Write a program to summarize the data
- 7. Write a program to implement ANOVA.
- 8. Write a program to implement correlation
- 9. Write a program to perform various SQL operations using pandas.
- 10. Write a program to Model Evaluation Using Visualization
- 11. Write a program to Simple Linear Regression.
- 12. Write a program to Multiple Linear Regression model
- 13. Write a program to R-squared and MSE for In-Sample Evaluation
- 14. Write a program to perform Model Evaluation.

SEMESTER III LIST OF COURSES (For The Candidates Admitted From 2019-20 Onwards)

Sl. No.	Subject code	Course name	
1.		Supportive Course II	
2.	NDAC31	Predictive and Prescriptive Analytics	
3.	NDAC32	Ethics for Data Scientists	
4.		Elective 4	
5.		Elective 5	
6.	NDAL31	Predictive and Prescriptive Analytics Laboratory	
7.	NDAI31/NDAP31	Internship / Miniproject	

NDAC31	PREDICTIVE AND
PRESCRIE	PTIVE ANALYTICS

Category	L	Р	Credit
PE	4	0	4

Preamble

To get introduced to the need of Predictive and Prescriptive Analytics, understand the concepts of text mining and time forecasting concepts for predictive analytics and to practice predictive techniques using Rapid Miner.

Prerequisite

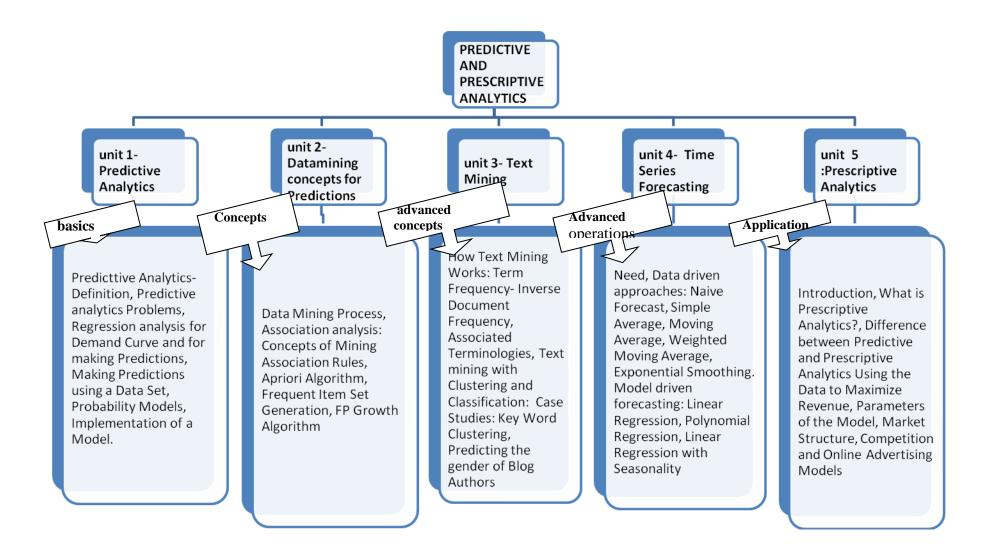
Introduction to data Analytics

Course Ou	Course Outcomes				
On the suc	ccessful completion of the course, students will be able	to			
Course Ou	utcomes	Level			
CO1	Able to understand the need of Predictive Analytics	Understanding			
CO2	Understand data mining and time forecasting	Understand and apply			
	concepts for making Predictions				
CO3	Apply data mining and time forecasting techniques	Apply			
	for predictions				

Mapping with Programme Outcomes

0						
Cos	PSO1	PSO2	PSO3	PSO4	PSO5	PSO6
CO1	М	М				
CO2	М	М		L		
CO3		S	М		М	М

Category	Continuous	Assessmen	Terminal		
				Examination (75)	
Remember	5	5	5	20	
Understand	10	10	10	20	
Apply	5	5	5	10	
Analyze	5	5	5	10	
Evaluate				5	
Create				5	



Unit I: Predictive Analytics: Predictive Analytics-Definition, Predictive analytics Problems, Regression analysis for Demand Curve and for making Predictions, Making Predictions using a Data Set, Probability Models, Implementation of a Model. (13hrs)

Unit II: Data mining concepts for Predictions: Data Mining Process, Association analysis: Concepts of Mining Association Rules, Apriori Algorithm, Frequent Item Set Generation, FP Growth Algorithm. (11hrs)

Unit III: Text Mining: How Text Mining Works: Term Frequency- Inverse Document Frequency, Associated Terminologies, Text mining with Clustering and Classification: Case Studies: Key Word Clustering, Predicting the gender of Blog Authors. (12hrs)

Unit IV: Time Series Forecasting: Need, Data driven approaches: Naive Forecast, Simple Average, Moving Average, Weighted Moving Average, Exponential Smoothing. Model driven forecasting: Linear Regression, Polynomial Regression, Linear Regression with Seasonality (12hrs)

Unit V: Prescriptive Analytics: Introduction, What is Prescriptive Analytics?, Difference between Predictive and Prescriptive Analytics Using the Data to Maximize Revenue, Parameters of the Model, Market Structure, Competition and Online Advertising Models (12hrs)

Books:

1. Predictive Analytics and Data Mining Concepts and Practice with RapidMiner, 'Vijay Kotu, Bala Deshpande, PhD', Elsevier Publication.

URLs

1. https://www.coursera.org/learn/wharton-customer-analytics

2. https://www.analyticsvidhya.com/blog/2014/10/support-vector-machine-simplified/

3.https://www.neuraldesigner.com/blog/6_Applications_of_predictive_analytics_in_business_int elligence

4.https://doc.lagout.org/Others/Data%20Mining/Data%20Mining%20and%20Predictive%20Ana lytics%20%5BLarose%20%26%20Larose%202015-03-16%5D.pdf

Course C	Contents and Lecture Schedule				
S.No.	Topic	No. of			
		Lectures			
1.	Predictive Analytics				
1.1	Predictive Analytics-Definition, Predictive analytics Problems,				
1.2	Regression analysis for Demand Curve and for making Predictions,	2			
1.3	Making Predictions using a Data Set, Probability Models, Implementation	2			
	of a Model.				
2.	Data mining concepts for Predictions				
2.1	Data Mining Process,	3			
2.2	Association analysis: Concepts of Mining Association Rules,	3			
2.3	Apriori Algorithm, Frequent Item Set Generation,	3			
2.4	FP Growth Algorithm,	3			
3.	Text Mining	•			
3.1	Associated Terminologies,	3			
3.2	How Text Mining Works: Term Frequency- Inverse Document	3			
	Frequency,				
3.3	Text mining with Clustering and Classification: Case Studies: Key Word	5			
	Clustering,				
3.4	Predicting the gender of Blog Authors.				
4.	Time Series Forecasting				
4.1	Need, Data driven approaches: Naive Forecast	3			
4.2	Simple Average, Moving Average, Weighted Moving Average,	3			
	Exponential Smoothing.				
4.3	Model driven forecasting: Linear Regression,	3			
4.4	Polynomial Regression,	4			
4.5					
5	Prescriptive Analytics				
5.1	Introduction, What is Prescriptive Analytics?, Difference between	3			
	Predictive and Prescriptive Analytics				
5.2	Using the Data to Maximize Revenue, Parameters of the Model,	4			
5.3	Market Structure, Competition and Online Advertising Models	1			

NDAC32	ETHICS FOR DATA SCIENTISTS	Category	\mathbf{L}	Р	Credit
		PE	4	0	4

Preamble

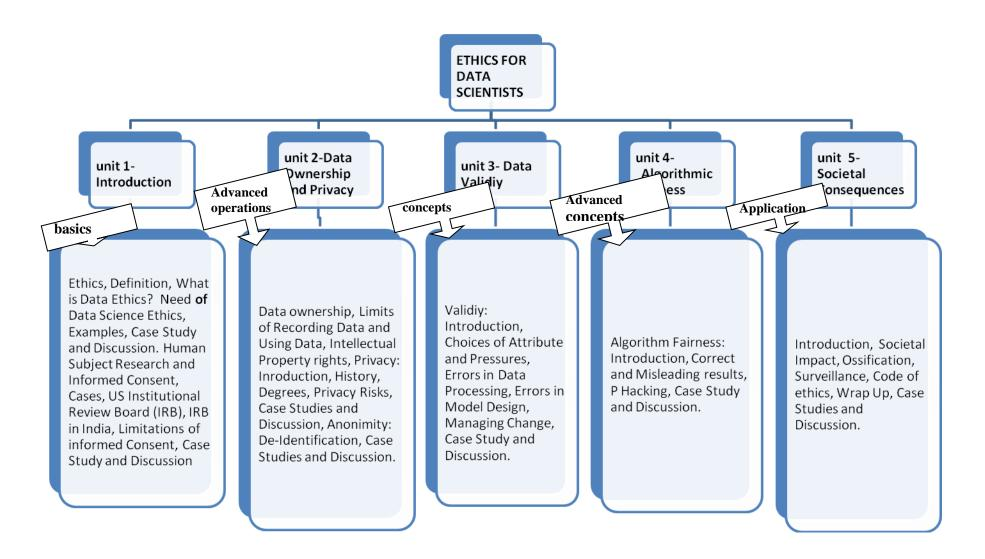
To understand the benefits and drawbacks of using data while using them for making predictions by understanding the structure of Ethics, law and societal values.

Prerequis	Prerequisite				
Introduct	tion to Data Analytics				
Course C	Dutcomes				
On the su	accessful completion of the course, students will be able	e to			
Course C	Course Outcomes Level				
CO1	Able to understand the benefits and drawback of	Understanding			
	data.				
CO2	Understand ethical and Societal values while using	Understand and apply			
	data.				
CO3	Apply data ethics while practicing Data Science.	Apply			

Mapping with Programme Outcomes

Cos	PSO1	PSO2	PSO3	PSO4	PSO5	PSO6
CO1	М	М	L	S	S	М
CO2	М	М	L	S	S	М
CO3	S	S	L	S	S	М

Category	Continuous	s Assessmen	Terminal		
				Examination (75)	
Remember	5	5	5	20	
Understand	10	10	10	20	
Apply	5	5	5	10	
Analyze	5	5	5	10	
Evaluate				5	
Create				5	



Unit I: Introduction: Ethics, Definition, What is Data Ethics? Need of Data Science Ethics, Examples, Case Study and Discussion. Human Subject Research and Informed Consent, Cases, US Institutional Review Board (IRB), IRB in India, Limitations of informed Consent, Case Study and Discussion. (14hrs)

Unit: II Data Ownership and Privacy: Data ownership, Limits of Recording Data and Using Data, Intellectual Property rights, Privacy: Inroduction, History, Degrees, Privacy Risks, Case Studies and Discussion, Anonimity: De-Identification, Case Studies and Discussion.(**12hrs**)

Unit: III Data Validiy: Validiy Introduction, Choices of Attribute and Pressures, Errors in Data Processing, Errors in Model Design, Managing Change, Case Study and Discussion.(**12hrs**)

Unit IV Algorithmic Fairness: Algorithm Fairness: Introduction, Correct and Misleading results, P Hacking, Case Study and Discussion. (10hrs)

Unit V Societal Consequences: Introduction, Societal Impact, Ossification, Surveillance, Code of ethics, Wrap Up, Case Studies and Discussion. (12hrs)

Total (60hrs)

Books:

1. Ethics and Data Science, 'DJ Patil, Hilary Mason, Mike Loukides', O'Reilly Media, Inc.

URLs

 $\label{eq:model} MOOCS: \ https://courses.edx.org/courses/course-v1:MichiganX+DS101x+1T2018/courseware/94ac457869964552a69a3f37ba579954/671f4645836145eea658edbf9298be64/$

Course C	Contents and Lecture Schedule			
S.No.	Торіс	No. of		
		Lectures		
1.	Introduction			
1.1	Ethics, Definition, What is Data Ethics?	2		
1.2	Need of Data Science Ethics, Examples, Case Study and Discussion.	2		
1.3	Human Subject Research and Informed Consent, Cases, US Institutional	2		
	Review Board (IRB), IRB in India,			
1.4	Limitations of informed Consent,	2		
1.5	Case Study and Discussion	2		
2.	Data Ownership and Privacy			
2.1	Data ownership, Limits of Recording Data and Using Data	3		
2.2	Intellectual Property rights,	3		
2.3	Privacy: Inroduction, History, Degrees.	3		
2.4	Privacy Risks, Case Studies and Discussion,	3		
2.5	Anonimity: Introduction, De-Identification,	2		
2.6	Case Studies and Discussion	2		
3.	Data Validiy			
3.1	Validiy: Introduction, Choices of Attribute and Pressures,	3		
3.2	Errors in Data Processing, Errors in Model Design,	3		
3.3	Managing Change	5		
3.4	Case Study and Discussion.			
4.	Algorithmic Fairness			
4.1	Algorithm Fairness: Introduction,	3		
4.2	Correct and Misleading results.	3		
4.3	P Hacking,	3		
4.4	Case Study and Discussion	2		
5	Societal Consequences			
5.1	Introduction, Societal Impact,	3		
5.2	Ossification, Surveillance,	4		
5.3	Code of ethics, Wrap Up,	1		
5.4	Case Studies and Discussion	2		

NDAL31 PREDICTIVE AND PRESCRIPTIVE ANALYTICS LABORATORY

Exercises

- 1. Getting familiar with Rapid Miner.
- 2. The retrieval of association rules from a data set is implemented through the FP-Growth algorithm in RapidMiner.
- 3. Execute the **Crawl Web** operator of Rapid Miner to allow setting up of simple crawling rules and based on these rules to store the crawled pages in a directory for further processing.
- 4. Execute the **GetPage** operator of Rapid Miner to retrieve a single page and stores the content as an example set and the **Get Pages** operator to access multiple pages identified by their URLs contained in an input file.
- 5. Predict the content of Blog Authors using the contents of Blog using Rapid Miner.
- 6. Model a Time series to forecast profits using Rapid Miner for the next twelve months for a dataset which has the monthly profit of a particular product from January 2009 to June 2010. The process consists of the following three steps: (1) set up windowing; (2) train the model with several different algorithms; and (3) generate the forecasts.

References:

Predictive Analytics and Data Mining Concepts and Practice with RapidMiner, 'Vijay Kotu, Bala Deshpande, PhD', Elsevier Publication. Exercise: 2, Chapter: 6 Pages 211-214, Exercises: 3,4 Chapter 9 Pages: 285, Exercises: 5 Chapter 9 Pages 287-302, Exercises; 6.Chapter 10-Pages: 318-326.

NDAI31 INTERNSHIP/MINIPROJECT

The student can pursue the Internship in an IT company for not more than 2 weeks to acquire Data Analytics Skill Set or can opt for a MOOC course for the same. To assessment for the Internship either done in the Industry or through a MOOC is done by a Viva Voce conducted for the candidate by a Department Committee chaired by the Head of the department with two other faculty members from the department. On successful completion of the Viva Voce, the CIA is carried out for 25% marks from the Presentation on the Internship and the External Assessment is carried for 75% marks from the Final Internship Report and Viva-Voce.

Instead of internship a mini project can be done by the students in a topic from Data Analytics. The internal assessment is for 25 marks from the three mini project review. The external is for 75 marks from the Final Mini project report, presentation and viva-voce.

SEMESTER IV LIST OF COURSES (For The Candidates Admitted From 2019-20 Onwards)

Sl. No.	Subject code	Course name	
1.		Elective 6	
2.		Elective 7	
3.		Elective8	
4.	NDAP41	Major Project	

NDAP41 MAJOR PROJECT

The Student can carry out the final Major project work in 4th semester in an IT company, the student can get permission from the concerned Project Supervisor and Head of the Department after submitting the Acceptance Letter from the IT Company. For Major Project, the CIA is carried out for 25% marks and the External Assessment is for 75% marks from the Final Project Presentation, Project Report, and Viva-Voce.

LIST OF ELECTIVES FOR ELECTIVES 1, 4 (For The Candidates Admitted From 2019-20 Onwards)

Sl. No.	Subject code	Course name	
1.	NDAEAA	Natural Language Processing for Data Analytics	
2.	NDAEAB	B Big Data Analytics on Genomic Data	
3.	NDAEAC	Big Data In Computer Vision	
4.	NDAEAD	Programming with Mangodb for Data Analytics	

NDAEAA NATURAL LANGUAGE PROCESSING FOR DATA ANALYTICS

Category	L	Р	Credit
PE	3	0	3

Preamble

To .Extract information from Unstructured Text, Analyze linguistic structure in text and apply the techniques for t ext based analytics

Prerequisite

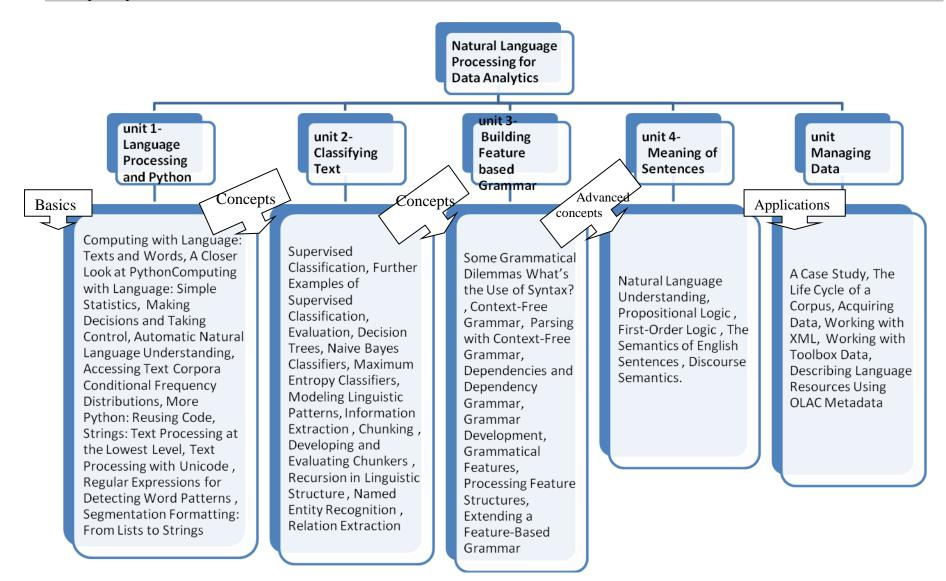
Introduction to machine learning

Course Outcomes				
On the suc	ccessful completion of the course, students will be able	to		
Course Ou	itcomes	Level		
CO1	Extract information from Unstructured Text	Understanding		
CO2	Analyze linguistic structure in text.	Understanding		
CO3	Apply the techniques for text based analytics	Apply		

Mapping with Programme Outcomes

Cos	PSO1	PSO2	PSO3	PSO4	PSO5	PSO6		
CO1	S	S	М	L	S	L		
CO2	S	S	М	L	S	L		
CO3	S	S	М	L	S	L		

-								
	Category	Continuous Assessment Tests (25)			Terminal			
				Examination (75)				
	Remember	5 5 5		20				
	Understand	10	10	10	20			
	Apply	5	5	5	10			
	Analyze	5	5	5	10			
	Evaluate				5			
	Create							



Unit: I Language Processing and Python: Computing with Language: Texts and Words, A Closer Look at Python: Texts as Lists of Words, Computing with Language: Simple Statistics, Making Decisions and Taking Control, Automatic Natural Language Understanding, Accessing Text Corpora Conditional Frequency Distributions, More Python: Reusing Code, Lexical Resources, WordNet, Accessing Text from the Web and from Disk , Strings: Text Processing at the Lowest Level, Text Processing with Unicode , Regular Expressions for Detecting Word Patterns , Useful Applications of Regular Expressions , Normalizing Text , Regular Expressions for Tokenizing Text , Segmentation Formatting: From Lists to Strings (14hrs)

Unit: II Classifying Text: Supervised Classification, Further Examples of Supervised Classification, Evaluation, Decision Trees, Naive Bayes Classifiers, Maximum Entropy Classifiers, Modeling Linguistic Patterns, Information Extraction, Chunking, Developing and Evaluating Chunkers, Recursion in Linguistic Structure, Named Entity Recognition, Relation Extraction. (13hrs)

Unit: III Building Feature based Grammar: Some Grammatical Dilemmas What's the Use of Syntax?, Context-Free Grammar, Parsing with Context-Free Grammar, Dependencies and Dependency Grammar, Grammar Development, Grammatical Features, Processing Feature Structures, Extending a Feature-Based Grammar. (12hrs)

Unit: IV Meaning of Sentences: Natural Language Understanding, Propositional Logic, First-Order Logic, The Semantics of English Sentences, Discourse Semantics. (10hrs)

Unit: V Managing Data: A Case Study, the Life Cycle of a Corpus, Acquiring Data, Working with XML, Working with Toolbox Data, Describing Language Resources Using OLAC Metadata (11hrs)

Total (60hrs)

References:

Natural Language Processing with Python, 'Steven Bird, Ewan Klein, Edward Loper ', O'Reilly Media Inc.

Course (Contents and Lecture Schedule				
S.No.	Торіс	No. of			
		Lectures			
1.	Language Processing and Python				
1.1	Computing with Language: Texts and Words, A Closer Look at	3			
	Python: Texts as Lists of Words, ,				
1.2	Computing with Language: Simple Statistics, Making Decisions and Taking Control, Automatic Natural Language Understanding,	3			
1.3	Accessing Text Corpora Conditional Frequency Distributions, More Python: Reusing Code, Lexical Resources, WordNet, Accessing Text from the Web and from Disk ,	3			
1.4	Strings: Text Processing at the Lowest Level, Text Processing with Unicode, Regular Expressions for Detecting Word Patterns				
1.5	Useful Applications of Regular Expressions, Normalizing Text, Regular Expressions for Tokenizing Text, Segmentation Formatting: From Lists to Strings	2			
2.	Classifying Text				
2.1	Supervised Classification, Further Examples of Supervised Classification, Evaluation	4			
2.2	Decision Trees, Naive Bayes Classifiers, Maximum Entropy Classifiers,	3			
2.3	:, Modeling Linguistic Patterns, Information Extraction, Chunking, Developing and Evaluating Chunkers	2			
2.4	Recursion in Linguistic Structure, Named Entity Recognition, Relation Extraction,	3			
3.	Building Feature based Grammar				
3.1	Some Grammatical Dilemmas What's the Use of Syntax?	3			
3.2	Context-Free Grammar, Parsing with Context-Free Grammar, Dependencies and Dependency Grammar,	2			
3.3	Grammar Development, Grammatical Features,	3			
3.4	Processing Feature Structures, Extending a Feature-Based Grammar	3			
4.	Meaning of Sentences				
4.1	Natural Language Understanding,	2			
4.2	Propositional Logic,	2			
4.3	First-Order Logic,	2			
4.4	The Semantics of English Sentences	2			
4.5	Discourse Semantics.	2			
5	Managing Data				
5.1	A Case Study, The Life Cycle of a Corpus,	3			
5.2	Acquiring Data, Working with XML,	3			
5.3	Working with Toolbox Data,	3			
5.4	Describing Language Resources Using OLAC Metadata	3			

Preamble

To articulate the main concepts of gene molecular structure, learn algorithms to do gene sequencing and other relevant operations, implement suitable algorithms for gene based analytics.

Prerequisite

Basic knowledge of Genetic

Course (Dutcomes
----------	----------

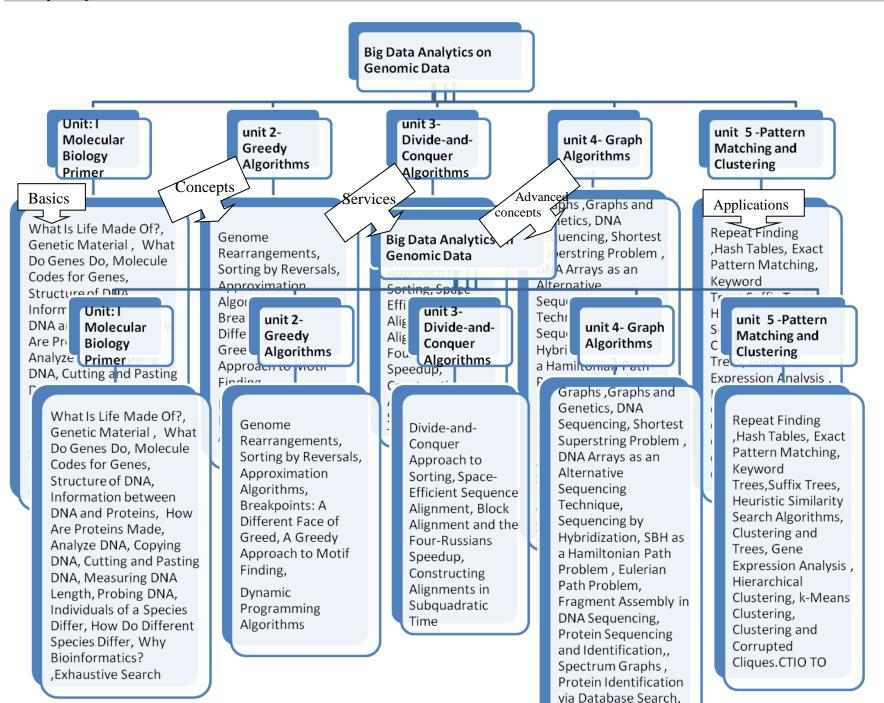
|--|

Course Ou	utcomes	Level
CO1	Understand the gene molecular structure	Understanding
CO2	Learn algorithms to do gene sequencing and other relevant operations	Understanding
CO3	Implement suitable algorithms for gene based analytics.	Apply

Mapping with Programme Outcomes

0						
Cos	PSO1	PSO2	PSO3	PSO4	PSO5	PSO6
CO1	S	S	S	L	L	L
CO2	S	S	S	L	L	L
CO3	S	S	S	L	L	L

Category	Continuous Assessment Tests (25)			Terminal			
				Examination (75)			
Remember	5	5 5 5		20			
Understand	10	10	10	20			
Apply	5	5 5		10			
Analyze	5	5	5	10			
Evaluate				5			
Create							



Unit: I Molecular Biology Primer: What Is Life Made Of?, Genetic Material, What Do Genes Do, Molecule Codes for Genes, Structure of DNA, Information between DNA and Proteins, How Are Proteins Made, Analyze DNA, Copying DNA, Cutting and Pasting DNA, Measuring DNA Length, Probing DNA, Individuals of a Species Differ, How Do Different Species Differ, Why Bioinformatics?

Exhaustive Search: Restriction Mapping, Impractical Restriction Mapping Algorithms, A Practical Restriction Mapping Algorithm, Regulatory Motifs in DNA Sequences, Profiles, The Motif Finding Problem, Search Trees, Finding Motifs, Finding a Median String (13hrs)

Unit: II Greedy Algorithms: Genome Rearrangements, Sorting by Reversals, Approximation Algorithms, Breakpoints: A Different Face of Greed, A Greedy Approach to Motif Finding Dynamic Programming Algorithms : The Power of DNA Sequence Comparison, The Change Problem Revisited, The Manhattan Tourist Problem, Edit Distance and Alignments, Longest Common Subsequences, Global Sequence Alignment, Scoring Alignments, Local Sequence Alignment, Alignment with Gap Penalties, Multiple Alignment, Gene Prediction, Statistical Approaches to Gene Prediction, Similarity-Based Approaches to Gene Prediction, Spliced Alignment. (14hrs)

Unit: III Divide-and-Conquer Algorithms: Divide-and-Conquer Approach to Sorting, Space-Efficient Sequence Alignment, Block Alignment and the Four-Russians Speedup, Constructing Alignments in Subquadratic Time. (11hrs)

Unit: IV Graph Algorithms: Graphs ,Graphs and Genetics, DNA Sequencing, Shortest Superstring Problem , DNA Arrays as an Alternative Sequencing Technique, Sequencing by Hybridization, SBH as a Hamiltonian Path Problem , SBH as an Eulerian Path Problem, Fragment Assembly in DNA Sequencing, Protein Sequencing and Identification, The Peptide Sequencing Problem, Spectrum Graphs , Protein Identification via Database Search, Spectral Convolution, Spectral Alignment (12hrs)

Unit: V Pattern Matching and Clustering: Repeat Finding, Hash Tables, Exact Pattern Matching, Keyword Trees, Suffix Trees, Heuristic Similarity Search Algorithms, Clustering and Trees, Gene Expression Analysis, Hierarchical Clustering, k-Means Clustering, Clustering and Corrupted Cliques. (12hrs)

Total (60hrs)

References:

1. Bioinformatics algorithms, 'Neil c. Jones and pavel a. Pevzner', A Bradford Book The MIT Press.

2. http://www.bioalgorithms.info

S.No.	Contents and Lecture Schedule Topic		
		Lectures	
1.	Molecular Biology Primer		
1.1	What Is Life Made Of?, Genetic Material,	2	
1.2	What Do Genes Do, Molecule Codes for Genes, Structure of DNA,	2	
	Information between DNA and Proteins,		
1.3	How Are Proteins Made, Analyze DNA, Copying DNA, Cutting and	2	
	Pasting DNA,		
1.4	Measuring DNA Length, Probing DNA,		
1.5	Individuals of a Species Differ, How Do Different Species Differ?	3	
1.6	Why Bioinformatics?		
1.7	Exhaustive Search: Restriction Mapping, Impractical Restriction	4	
	Mapping Algorithms		
1.8	A Practical Restriction Mapping Algorithm, Regulatory Motifs in	3	
	DNA Sequences, Profiles, The Motif Finding Problem, Search Trees,		
	Finding Motifs, Finding a Median String		
2.	Greedy Algorithms	-	
2.1	Genome Rearrangements, Sorting by Reversals, Approximation	3	
	Algorithms, Breakpoints: A Different Face of Greed, A Greedy		
2.2	Approach to Motif Finding,	2	
2.2	The Power of DNA Sequence Comparison, The Change Problem	3	
2.2	Revisited, The Manhattan Tourist Problem	3	
2.3	, Edit Distance and Alignments, Longest Common Subsequences,	3	
2.4	Global Sequence Alignment, Scoring Alignments, Local Sequence Alignment, Alignment with Gap	3	
2.4		3	
2.5	Penalties, Multiple Alignment, Gene Prediction, Statistical Approaches to Gene Prediction,	3	
2.5	Similarity-Based Approaches to Gene Prediction, Spliced Alignment	2	
3.	Divide-and-Conquer Algorithms	2	
3.1	Divide-and-Conquer Approach to Sorting,	3	
3.2	Space-Efficient Sequence Alignment,	2	
3.3	Block Alignment and the Four-Russians Speedup	3	
3.4	, Constructing Alignments in Subquadratic Time,	1	
4.	Graph Algorithms	1	
4.1	Graphs ,Graphs and Genetics, DNA Sequencing, Shortest Superstring	2	
	Problem,	-	
4.2	DNA Arrays as an Alternative Sequencing Technique, Sequencing by	2	
	Hybridization, SBH as a Hamiltonian Path Problem ,		
4.3	SBH as an Eulerian Path Problem, Fragment Assembly in DNA	2	
	Sequencing, Protein Sequencing and Identification,		
4.4	The Peptide Sequencing Problem, Spectrum Graphs, Protein	2	
	Identification via Database Search,		
4.5	Spectral Convolution, Spectral Alignment	2	

5	Pattern Matching and Clustering	
5.1	Repeat Finding ,Hash Tables, Exact Pattern Matching, Keyword Trees,Suffix Trees,	3
5.2	Heuristic Similarity Search Algorithms, Clustering and Trees, Gene Expression Analysis, Hierarchical Clustering, k-Means Clustering, Clustering and Corrupted Cliques.	5
5.3	Heuristic Similarity Search Algorithms, Clustering and Trees, Gene Expression Analysis.	3
5.4	Hierarchical Clustering, k-Means Clustering, Clustering and Corrupted Cliques.	3

NDAEAC	BIG DATA IN COMPUTER	Category	L	Р	Credit
VISION		PE	3	0	3

Preamble

To understand stages of a Computer Vision System, use of Computer Vision in Big data based applications and the application of Machine learning for various recognition applications.

Prerequisite

Introduction to Data Analytics

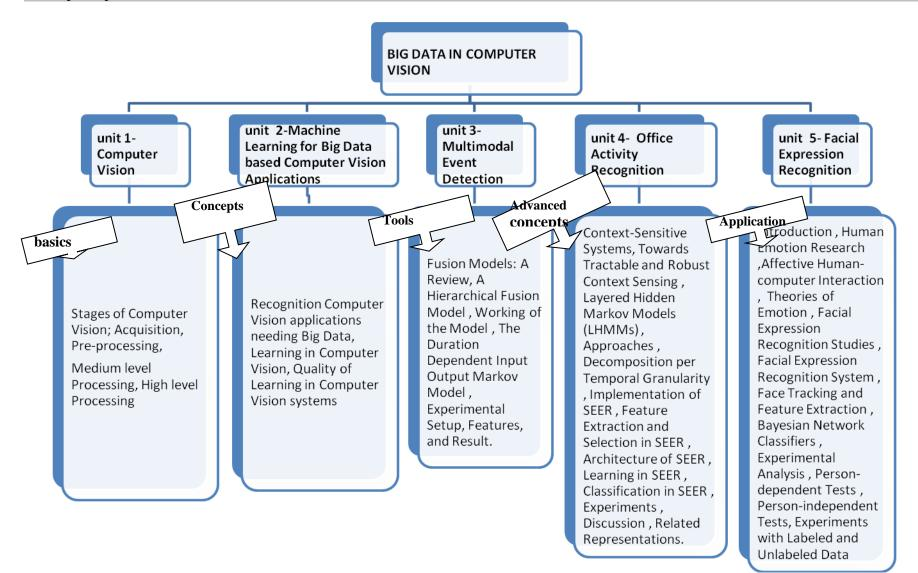
Course Outcomes

Course Ou	itcomes	Level
CO1	Understand stages of a Computer Vision System	Understanding
CO2	Understand Vision in Big data based applications	Understand
CO3	Understand and applyMachine learning for various	Apply
	recognition applications	

Mapping with Programme Outcomes

Cos	PSO1	PSO2	PSO3	PSO4	PSO5	PSO6
CO1	S	S	М	L	S	М
CO2	S	S	М	L	S	М
CO3	S	S	S	L	S	М

Category	Continuous	s Assessmen	Terminal	
				Examination (75)
Remember	5	5	5	20
Understand	10	10	10	20
Apply	5	5	5	10
Analyze	5	5	5	10
Evaluate				5
Create				5



Unit:I Computer Vision: Stages of Computer Vision; Acquisition, Pre-processing, Medium level Processing, High level Processing. (10hrs)

Unit: II Machine Learning for Big Data based Computer Vision Applications: Recognition Computer Vision applications needing Big Data, Learning in Computer Vision, and Quality of Learning in Computer Vision systems. (10hrs)

Unit: III Multimodal Event Detection: Fusion Models: A Review, A Hierarchical Fusion Model, Working of the Model, The Duration Dependent Input Output Markov Model, Experimental Setup, Features, and Result. (12hrs)

Unit: IV Office Activity Recognition: Context-Sensitive Systems, Towards Tractable and Robust Context Sensing , Layered Hidden Markov Models (LHMMs) , Approaches , Decomposition per Temporal Granularity , Implementation of SEER , Feature Extraction and Selection in SEER , Architecture of SEER , Learning in SEER , Classification in SEER , Experiments , Discussion , Related Representations. (14hrs)

Unit:V Facial Expression Recognition: Introduction, Human Emotion Research, Affective Human-computer Interaction, Theories of Emotion, Facial Expression Recognition Studies, Facial Expression Recognition System, Face Tracking and Feature Extraction, Bayesian Network Classifiers: Learning the "Structure" of the Facial Features, Experimental Analysis, Experimental Results with Labeled Data, Person-dependent Tests, Person-independent Tests, Experiments with Labeled and Unlabeled Data (14hrs)

Total (60hrs)

Books:

1.Computer vision and Artificial Intelligence techniques Applied to Robot Soccer, 'Alexander Baratella, Mauricio Gomes', International Journal of Innovative Computing, Information and Control.

2. Machine Learning in Computer Vision by N. Sebe , Ashutosh Garg and Thomas S. Huang, Published by Springer.

3. Computer Vision: Algorithms and Applications, 'Richard Szeliski', Published by Springer.

URLS

1.https://pdfs.semanticscholar.org/05de/dee0bcf1f0e73876537c7b1ee27ad769f695.pdf https://infolab.usc.edu/csci599/Fall2002/paper/DML2_streams-issues.pdf

2. https://www.iotforall.com/computer-vision-applications-in-daily-life/

3. http://szeliski.org/Book/.

Course C	Contents and Lecture Schedule					
S.No.	Topic	No. of				
		Lectures				
1.	Computer Vision:					
1.1	Stages of Computer Vision; Acquisition	3				
1.2	Pre-processing	3				
1.3	Medium level Processing,	3				
1.4	High level Processing	3				
2.	Machine Learning for Big Data based Computer Vision Applications					
2.1	Recognition Computer Vision applications needing Big Data	3				
2.2	Learning in Computer Vision,	3				
2.3	Quality of Learning in Computer Vision systems.,	3				
3.	Multimodal Event Detection					
3.1	Fusion Models: A Review, A Hierarchical Fusion Model,	3				
3.2	Working of the Model,	3				
3.3	3.3 The Duration Dependent Input Output Markov Model,					
3.4	Experimental Setup, Features and Result.					
4.	Office Activity Recognition					
4.1	Context-Sensitive Systems,	3				
4.2	Towards Tractable and Robust Context Sensing	3				
4.3	Layered Hidden Markov Models (LHMMs), Approaches,	2				
4.4	Decomposition per Temporal Granularity	2				
4.5	Implementation of SEER, Feature Extraction and Selection in SEER,	2				
4.6	Architecture of SEER, Learning in SEER,.	3				
4.7	Classification in SEER, Experiments, Discussion, Related	3				
	Representations					
5	Facial Expression Recognition					
5.1	Introduction, Human Emotion Research,	3				
5.2	Affective Human-computer Interaction, Theories of Emotion,	4				
5.3						
System, Face Tracking and Feature Extraction,						
5.4	5.4 Bayesian Network Classifiers: Learning the "Structure" of the Facia					
	Features					
	Experimental Analysis, Experimental Results with Labeled Data	3				

NDAEAD - PROGRAMMING WITH MONGODBCategoryLPCreditFOR DATA ANALYTICSPE303

Preamble

To understand the NoSQL databases, design goals, operations performing with java driver and to learn GSON and java EE environment and creating application with wildfly

Prerequisite

Introduction to mongodb

Course	Outcomes
Course	Outcomes

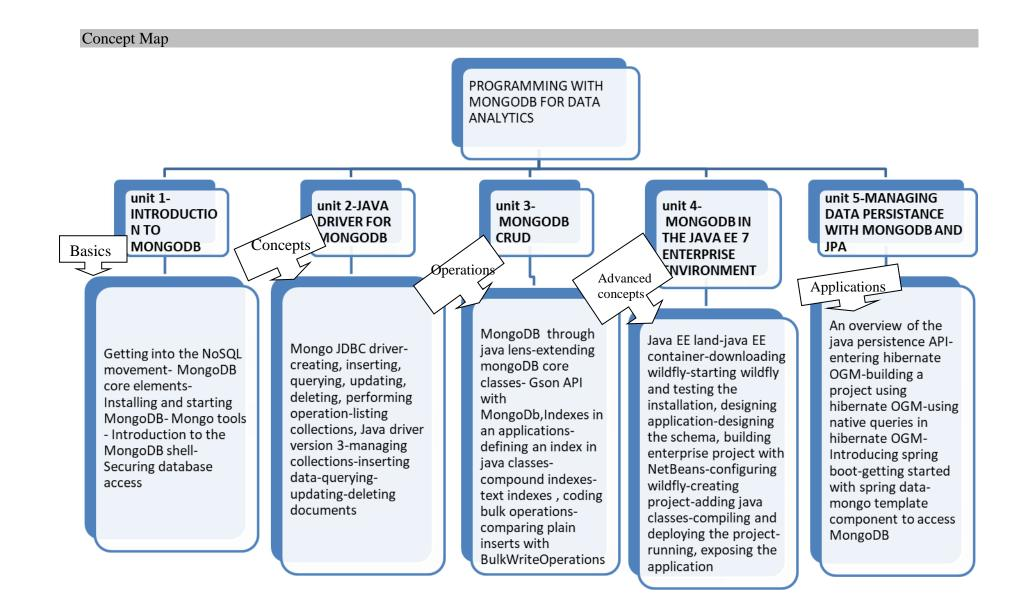
On the successful completion of the course, students will be able to

Course Ou	utcomes	Level	
CO1	Able to understand the NoSQL databases, design	Understanding	
	goals, operations performing with java driver		
CO2	Able to learn GSON and java EE environment	Apply	
CO3	Able to generate application with wildfly	Apply	

Mapping with Programme Outcomes

Cos	PSO1	PSO2	PSO3	PSO4	PSO5	PSO6
CO1	М	М				
CO2	М	М		L		
CO3		М			М	М

Category	Continuous	s Assessmen	Terminal	
				Examination (75)
Remember	5	5	5	20
Understand	10	10	10	20
Apply	5	5	5	10
Analyze	5	5	5	10
Evaluate				5
Create				



UNIT - I: INTRODUCTION TO MONGODB Getting into the NoSQL movement-MongoDB core elements- Installing and starting MongoDB- Mongo tools - Introduction to the MongoDB shell- Securing database access (10hrs)

UNIT - II: JAVA DRIVER FOR MONGODB Mongo JDBC driver-creating, inserting, querying, updating, deleting, performing operation-listing collections, Java driver version 3-managing collections-inserting data-querying-updating-deleting documents (12hrs)

UNIT - III: MONGODB CRUD MongoDB through java lens-extending mongoDB core classes- Gson API with MongoDb,Indexes in an applications-defining an index in java classes-compound indexes-text indexes, coding bulk operations-comparing plain inserts with BulkWriteOperations (12hrs)

UNIT - IV: MONGODB IN THE JAVA EE 7 ENTERPRISE ENVIRONMENT Java EE land-java EE container-downloading wildfly-starting wildfly and testing the installation, designing application-designing the schema, building enterprise project with NetBeans-configuring wildfly-creating project-adding java classes-compiling and deploying the project-running, exposing the application (13hrs)

UNIT - V: MANAGING DATA PERSISTANCE WITH MONGODB AND JPA An overview of the java persistence API-entering hibernate OGM-building a project using hibernate OGM-using native queries in hibernate OGM-Introducing spring boot-getting started with spring data-mongo template component to access MongoDB (13hrs)

Total (60hrs)

References:

- 2. Java persistance with hibernate-Christian Bauer, Gavin King, 2007
- 3. http://www.packtpub. com/jboss-as-5-development/book
- 4. https://nptel.ac.in/

^{1.} MongoDb for java developers- Francesco Marchioni, PACKT publishing 2015.

S.No.	Topic	No. of				
		Lectures				
1.	INTRODUCTION TO MONGODB					
1.1	Getting into the NoSQL movement	1				
1.2	MongoDb core elements	1				
1.3	Installing and starting MongoDB	2				
1.4	Mongo tools					
1.5	Introduction to the MongoDB shell	2				
1.6	Securing database access					
2.	JAVA DRIVER FOR MONGODB					
2.1	MongoDb JDBC driver	2				
2.2	Performing operation					
2.3	Listing collection	2				
2.4	Java driver version 3	1				
2.5	Managing collections	2				
2.6	Inserting data, quering, updating, deleting documents	2				
3.	MONGODB CRUD					
3.1	MongoDb through java lens	1				
3.2	Extending mongoDB core classes	2				
3.3	6 6					
3.4	Defining an index in java classes	1				
3.5	Coding bulk operations	2				
4.	MONGODB IN THE JAVA EE 7 ENTERPRISE ENVIRO	NMENT				
4.1	Java EE land and container	2				
4.2	Downloading wildfly	1				
4.3	Designing application	2				
4.4	Configuring wildfly	2				
4.5	Adding java classes	1				
4.6	Complying and deploying the project	3				
4.7	Running, exposing the application	1				
5	MANAGING DATA PERSISTANCE WITH MONGODB A	AND JPA				
5.1	An overview of the java persistence API	1				
5.2	Entering hibernate OGM	2				
5.3	Building a project using hibernate OGM	2				
5.4	Using native queries in hibernate OGM	2				
5.5	Introducing spring boot					
5.6	Getting started with spring data	2				
5.7	Mongo template component to access mongodb	1				

LIST OF ELECTIVES FOR ELECTIVES 2,5 (For The Candidates Admitted From 2019-20 Onwards)

Sl. No.	Subject code	Course name	
1.	NDAEBA	Data Mining Essentials for Data Analytics	
2.	NDAEBB	Latest Machine Algorithms for Data Analytics	
3.	NDAEBC	Big Data Security	
4.	NDAEBD	Programming with Cassandra	

NDAEBA-DATA MINING ESSENTIALS FOR C DATA ANALYTICS P

Category	\mathbf{L}	Р	Credit
PE	3	0	3

Preamble

To Learn the concepts of data base technology evolutionary path which has lead to the need for data mining and its application, Examine the types of the data to be mined and present a general classification of tasks and primitives to integrates a data mining system.

Prerequisite

Introduction to DBMS

Course Outcomes

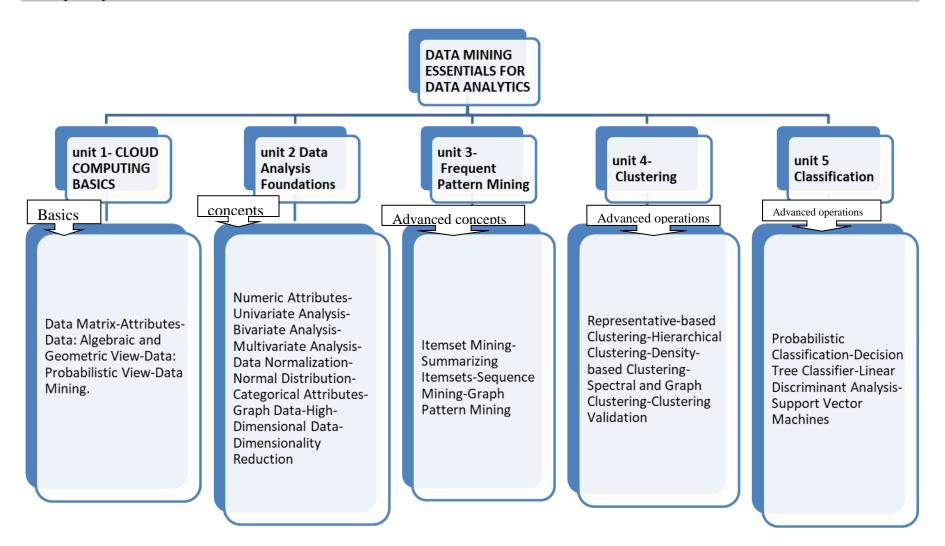
On the successful completion of the course, students will be able to

Course	Outcomes	Level
CO1	Learn the concepts of data base technology evolutionary path which has lead to the need for data mining and its application.	Understanding
CO2	Examine the types of the data to be mined and present a general classification of tasks and primitives to integrates a data mining system.	Understanding
CO3	Apply preprocessing statistical methods for any given raw data.	Apply

Mapping with Programme Outcomes

Cos	PSO1	PSO2	PSO3	PSO4	PSO5	PSO6
CO1	М	М				
CO2	М	М	М			
CO3		S	М		М	М

Category	Continuous	s Assessmen	Terminal		
				Examination (75)	
Remember	5	5	5	20	
Understand	10	10	10	20	
Apply	5	5	5	10	
Analyze	5	5	5	10	
Evaluate				5	
Create					



UNIT-I-Data Mining and Analysis Data Matrix-Attributes-Data: Algebraic and Geometric

View-Data: Probabilistic View-Data Mining.

UNIT-II Data Analysis Foundations Numeric Attributes-Univariate Analysis-Bivariate Analysis-Multivariate Analysis-Data Normalization-Normal Distribution-Categorical Attributes-Graph Data-High-Dimensional Data-Dimensionality Reduction (14hrs)

UNIT-III Frequent Pattern Mining

Itemset Mining-Summarizing Itemsets-Sequence Mining-Graph Pattern Mining (10hrs)

UNIT-IV Clustering

Representative-based Clustering-Hierarchical Clustering-Density-based Clustering-Spectral and Graph Clustering-Clustering Validation (12hrs)

UNIT-V Classification

Probabilistic Classification-Decision Tree Classifier-Linear Discriminant Analysis-Support Vector Machines (12hrs)

TOTAL (60hrs)

(12hrs)

References:

1. Mohammed J. Zaki, Wagner Meira, Jr., Data Mining and Analysis: Fundamental Concepts and Algorithms, Cambridge University Press, May 2014. ISBN: 9780521766333.

2. https://repo.palkeo.com/algo/information-retrieval/Data%20mining%20and%20analysis.pdf/

Course (Contents and Lecture Schedule			
S.No.	Торіс	No. of		
		Lectures		
1.	DATA MINING AND ANALYSIS			
1.1	Data Matrix	1		
1.2		1		
1.3	6	2		
1.4	Data: Probabilistic View			
1.5	Data Mining	1		
2.	DATA ANALYSIS FOUNDATIONS			
2.1	Numeric Attributes	2		
2.2	Univariate Analysis	2		
2.3	Bivariate Analysis	2		
2.4	Multivariate Analysis	2		
2.5	Data Normalization	2		
2.6	Normal Distribution			
2.7	Categorical Attributes 1			
2.8	Graph Data			
2.9	High-Dimensional Data2			
2.10	5			
3.	FREQUENT PATTERN MINING			
3.1	Itemset Mining	1		
3.2	Summarizing Itemsets	2		
3.3	Sequence Mining	2		
3.4	Graph Pattern Mining	2		
4.	CLUSTERING			
4.1	Representative- based Clustering	2		
4.2	Hierarchical Clustering	2		
4.3	Density- based Clustering	2		
4.4	Spectral and Graph Clustering	2		
4.5	Clustering Validation	1		
5	CLASSIFICATION			
5.1	Probabilistic Classification	2		
5.2	Decision Tree Classifier	2		
5.3	Linear Discriminant Analysis	2		
5.4	Support Vector Machines	2		

NDAEBCLATESTMACHINE LEARNINGCategoryLPCreditCONCEPTS AND TOOLS FOR DATA ANALYTICSPE303

Preamble

To understand the importance of Machine Learning and to develop key machine learning skill set. To know the scope of Machine Learning for future.

Prerequisite

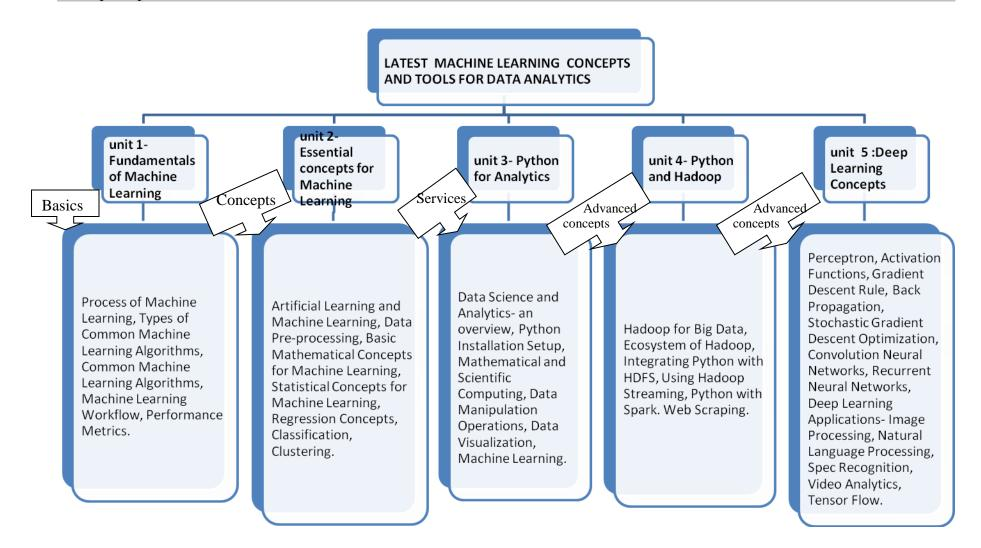
Introduction to machine learning

Course Ou	Course Outcomes					
On the su	ccessful completion of the course, students will be able	to				
Course Ou	itcomes	Level				
CO1	Able to understand the importance of Machine	Understanding				
	Learning					
CO2	Able to develop key machine learning skill set	Understanding				
CO3	Able to know the scope of Machine Learning for	Apply				
	future					

Mapping with Programme Outcomes

Cos	PSO1	PSO2	PSO3	PSO4	PSO5	PSO6
CO1	М	М	М	L	М	L
CO2	S	S	S	L	S	L
CO3	М	М	М	L	S	L

Category	Continuous	s Assessmen	Terminal	
				Examination (75)
Remember	5	5	5	20
Understand	10	10	10	20
Apply	5	5	5	10
Analyze	5	5	5	10
Evaluate				5
Create				



Unit: I: Fundamentals of Machine Learning: Process of Machine Learning, Types of Common Machine Learning Algorithms, Common Machine Learning Algorithms, Machine Learning Workflow, Performance Metrics. (12hrs)

Unit: II: Essential concepts for Machine Learning: Artificial Learning and Machine Learning, Data Pre-processing, Basic Mathematical Concepts for Machine Learning, Statistical Concepts for Machine Learning, Regression Concepts, Classification, Clustering. (12hrs)

Unit: III Python for Analytics: Data Science and Analytics- an overview, Python Installation Setup, Mathematical and Scientific Computing, Data Manipulation Operations, Data Visualization, Machine Learning. (13hrs)

Unit: IV Python and Hadoop: Hadoop for Big Data, Ecosystem of Hadoop, Integrating Python with HDFS, Using Hadoop Streaming, Python with Spark. Web Scraping. (10hrs)

Unit: V Deep Learning Concepts: Perceptron, Activation Functions, Gradient Descent Rule, Back Propagation, Stochastic Gradient Descent Optimization, Convolution Neural Networks, Recurrent Neural Networks, Deep Learning Applications- Image Processing, Natural Language Processing, Spec Recognition, Video Analytics, Tensor Flow. (13hrs)

Total (60hrs)

References:

Machine Learning, 'Judith Hurwitz and Daniel Kirsch', IBM Limited Edition, A Wiley Brand.
 <u>www.simplilearn.com</u>

For Case Studies

- 1. medium.com/inside-machine learning
- 2. www. udacity.com/course/intro-to-machine-learning--ud120.
- 3. www.galvanize.com/san-francisco/data-science.
- 4. www.edx. org/course/machine-learning-data-science-analytics columbiax-
- 5. https://cognitiveclass.ai to build data science and cognitive computing skills

S.No.	Торіс	No. of Lectures			
1.	Fundamentals of Machine Learning:				
	0				
	Types of Common Machine Learning Algorithms	2			
	Common Machine Learning Algorithms	3			
	Machine Learning Workflow				
	Performance Metrics	2			
	Essential concepts for Machine Learning:				
	Artificial Learning and Machine Learning	2			
		1			
	Data Pre-processing Basic Mathematical Concepts for Machine Learning	2			
	Statistical Concepts for Machine Learning	1			
	Regression Concepts	2			
	Classification				
	Clustering	1			
	Python for Analytics:	1			
	Data Science and Analytics- an overview	1			
	Python Installation Setup	2			
	Mathematical and Scientific Computing				
	Data Manipulation Operations				
	Data Visualization	2 2			
	Machine Learning	2			
	Python and Hadoop:	2			
	Hadoop for Big Data	2			
	Ecosystem of Hadoop				
	Integrating Python with HDFS	3			
	Using Hadoop Streaming				
	Python with Spark	2			
	Web Scraping				
	Deep Learning Concepts:				
	Perceptron	1			
	Activation Functions	1			
	Gradient Descent Rule, Back Propagation	2			
	Stochastic Gradient Descent Optimization, Convolution Neural	\neg			
	Networks				
	Recurrent Neural Networks	2			
5.6	Deep Learning Applications- Image Processing, Natural Language	2			
	Processing, Spec Recognition				
5.7	Video Analytics, Tensor Flow	2			

NDAEBC - BIG DATA SECURITY

Preamble

To articulate the main concepts, key technologies, strengths, and limitations of cloud computing and the possible applications for state-of-the-art cloud computing and to learn the core issues of cloud computing such as security, privacy, and interoperability.

Prerequisite

Introduction to networking

Course Outcomes

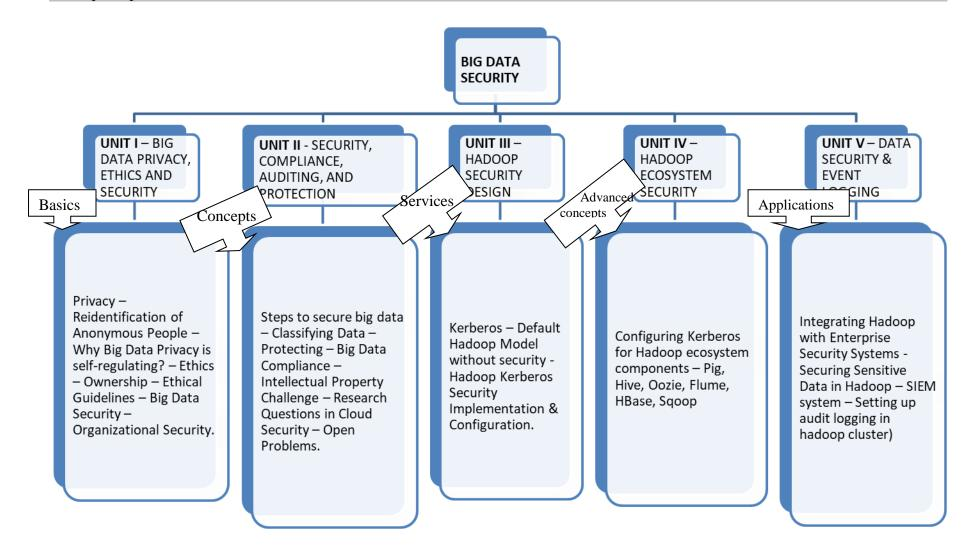
On the successful completion of the course, students will be able to

Course Ou	itcomes	Level
CO1	Able to understand the main concepts, key technologies, strengths, and limitations of cloud computing	Understanding
CO2	Able to know the core issues of cloud computing such as security, privacy, and interoperability	Understanding
CO3	Able to to generate new ideas and innovations in cloud computing	Apply

Mapping with Programme Outcomes

Г	Cos	PSO1	PSO2	PSO3	PSO4	PSO5	PSO6
	CO1	М	М				
	CO2	М	М		L		
	CO3		S	М		М	М

Category	Continuous	s Assessmen	Terminal	
				Examination (75)
Remember	5	5	5	20
Understand	10	10	10	20
Apply	5	5	5	10
Analyze	5	5	5	10
Evaluate				5
Create				



UNIT I – BIG DATA PRIVACY, ETHICS AND SECURITY Privacy – Reidentification of Anonymous People – Why Big Data Privacy is self-regulating? – Ethics – Ownership – Ethical Guidelines – Big Data Security – Organizational Security. (13hrs)

UNIT II - SECURITY, COMPLIANCE, AUDITING, AND PROTECTION Steps to secure big data – Classifying Data – Protecting – Big Data Compliance – Intellectual Property Challenge – Research Questions in Cloud Security – Open Problems. (12hrs)

UNIT III – HADOOP SECURITY DESIGN Kerberos – Default Hadoop Model without security - Hadoop Kerberos Security Implementation & Configuration. (10hrs)

UNIT IV – HADOOP ECOSYSTEM SECURITY Configuring Kerberos for Hadoop ecosystem components – Pig, Hive, Oozie, Flume, HBase, Sqoop. (12hrs)

UNIT V – DATA SECURITY & EVENT LOGGING Integrating Hadoop with Enterprise Security Systems - Securing Sensitive Data in Hadoop – SIEM system – Setting up audit logging in hadoop cluster (13hrs)

Total (60hrs)

References:

- 1. Mark Van Rijmenam, "Think Bigger: Developing a Successful Big Data Strategy for Your Business", Amazon, 1 edition, 2014.
- 2. Frank Ohlhorst John Wiley & Sons, "Big Data Analytics: Turning Big Data into Big Money", John Wiley & Sons, 2013.
- 3. Sherif Sakr, "Large Scale and Big Data: Processing and Management", CRC Press, 2014.
- 4. Sudeesh Narayanan, "Securing Hadoop", Packt Publishing, 2013.
- 5. Ben Spivey, Joey Echeverria, "Hadoop Security Protecting Your Big Data Problem", O'Reilly Media, 2015.

Course	Contents and Lecture Schedule	
S.No.	Торіс	No. of
		Lectures
1.	BIG DATA PRIVACY, ETHICS AND SECURITY	
1.1	Privacy	1
1.2	Reidentification of Anonymous People	2
1.3	Why Big Data Privacy is self-regulating?	2
1.4	Ethics	
1.5		2
1.6	Ethical Guidelines	
1.7	Big Data Security	2
1.8	Organizational Security	1
2.	SECURITY, COMPLIANCE, AUDITING, AND PROTECTIO	N
2.1	Steps to secure big data	2
2.2	Classifying Data	1
2.3	Protecting	1
2.4	Big Data Compliance	2
2.5	Intellectual Property Challenge	2
2.6	Research Questions in Cloud Security	2
2.7	Open Problems	2
3.	HADOOP SECURITY DESIGN	
3.1	Kerberos	2
3.2	Default Hadoop Model without security	2
3.3	Hadoop Kerberos Security Implementation & Configuration	3
4.	HADOOP ECOSYSTEM SECURITY	
4.1	Configuring Kerberos for Hadoop ecosystem components	2
4.2	Pig	1
4.3	Hive	2
4.4	Oozie	2
4.5	Flume	2
4.6	HBase, Sqoop	4
5	DATA SECURITY & EVENT LOGGING	
5.1	Integrating Hadoop with Enterprise Security Systems	1
5.2	Securing Sensitive Data in Hadoop	2
5.3	SIEM system	2
5.4	Setting up audit logging in hadoop cluster	2

NDAEBD - PROGRAMMING WITH CASSANDRA Category L P Credit PE 3 0 3

Preamble

To Understand the difference between RDBMS and Cassandra and to do cassandra Installation, Store and retrieve data in efficient way, linking java and cassandra.

Prerequisite

Introduction to DBMS

Course Outcomes

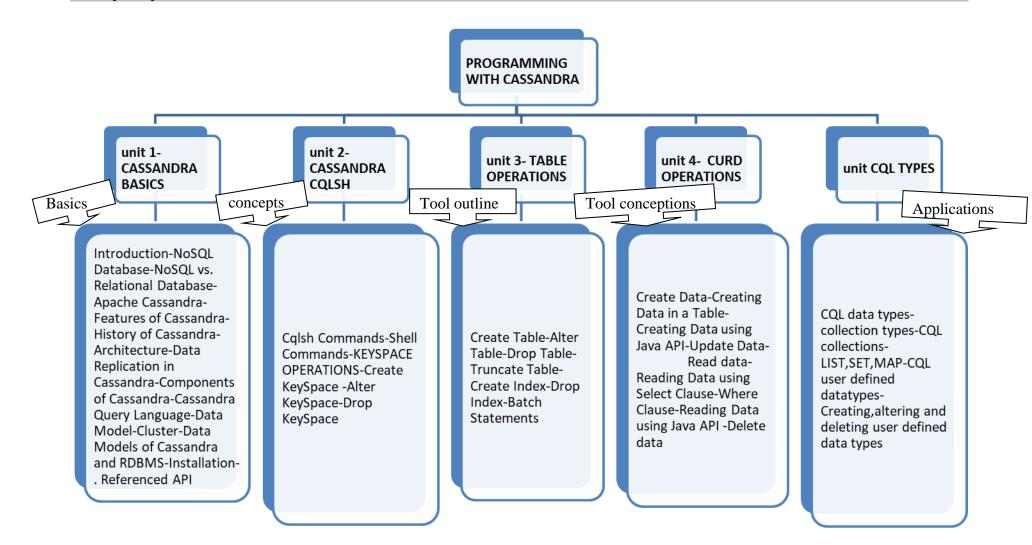
On the successful completion of the course, students will be able to

Course Ou	utcomes	Level
CO1	Able to Understand the difference between RDBMS	Understanding
	and Cassandra	
CO2	Able to do cassandra Installation, Store and retrieve	Understanding
	data in efficient way	
CO3	Able to Linking Java and cassandra	Apply

Mapping with Programme Outcomes

0						
Cos	PSO1	PSO2	PSO3	PSO4	PSO5	PSO6
CO1	М		S			
CO2	М	М	L			
CO3		S	М		М	М

Category	Continuous	s Assessmen	Terminal	
				Examination (75)
Remember	5	5	5	20
Understand	10	10	10	20
Apply	5	5	5	10
Analyze	5	5	5	10
Evaluate				5
Create				



UNIT-I-CASSANDRA BASICS Introduction - NoSQL Database - NoSQL vs. Relational Database - Apache Cassandra - Features of Cassandra - History of Cassandra - Architecture - Data Replication in Cassandra - Components of Cassandra - Cassandra Query Language - Data Model - Cluster - Data Models of Cassandra and RDBMS-Installation -. Referenced API(**13hrs**)

UNIT-II CASSANDRA CQLSH Cqlsh Commands-Shell Commands-KEYSPACE OPERATIONS-Create KeySpace -Alter KeySpace-Drop KeySpace (12hrs)

UNIT-III TABLE OPERATIONS Create Table - Alter Table - Drop Table - Truncate Table - Create Index - Drop Index - Batch Statements (11hrs)

UNIT-IV CURD OPERATIONS Create Data-Creating Data in a Table-Creating Data using Java API-Update Data-Read data-Reading Data using Select Clause-Where Clause-Reading Data using Java API - Delete data (13hrs)

UNIT-V CQL TYPES CQL data types-collection types-CQL collections-LIST,SET, MAP-CQL user defined datatypes-Creating, altering and deleting user defined data types (11hrs)

Total (60hrs)

References:

1.Mastering Apache Cassandra 3.x by <u>Aaron Ploetz</u> (Author), <u>Tejaswi</u> Malepati (Author), Nishant Neeraj (Author)

2.https://www.gocit.vn/files/Cassandra.The.Definitive.Guide-www.gocit.vn.pdf

3.https://www.guru99.com/cassandra-tutorial.html

4.https://www.javatpoint.com/cassandra-setup-and-installation

	Contents and Lecture Schedule					
S.No.	Topic	No. of				
1	CASSANDRA BASICS	Lectures				
<u> </u>		1				
	Introduction					
1.2	NoSQL Database	2				
	NoSQL vs. Relational Database	2				
	Apache Cassandra					
	Features of Cassandra	2				
1.6						
1.7	Architecture	2				
	Data Replication in Cassandra	2				
1.9	Components of Cassandra	2				
1.10	Cassandra Query Language	2				
1.11	Data Model	2				
1.12	Cluster	2				
1.13	Data Models of Cassandra and RDBMS	2				
1.14	Installation	2				
1.15	Referenced API	2				
2.	CASSANDRA CQLSH					
2.1	Cqlsh Commands	2				
2.2	Shell Commands	2				
2.3	KEYSPACE OPERATIONS	2				
2.4	Create KeySpace	2				
2.5	Alter KeySpace	2				
2.6	Drop KeySpace					
3.	TABLE OPERATIONS					
3.1	Create Table	2				
3.2	Alter Table					
3.3	Drop Table					
3.4	Truncate Table	2				
3.5	Create Index	2				
3.6	Drop Index	2				
3.7	Batch Statements					
4.	CURD OPERATIONS					
4.1	Create Data	2				
4.2	Creating Data in a Table	2				
4.3	Creating Data using Java API					
4.4	Update Data	2				
4.5	Read data					
4.6	Reading Data using Select Clause	2				
4.7	Where Clause					

4.8	Reading Data using Java API	2
4.9	Delete data	
5.	CQL TYPES	
5.1	CQL data types	2
5.2	collection types	2
5.3	CQL collections	2
5.4	LIST,SET,MAP	2
5.5	CQL user defined datatypes	2
5.6	Creating, altering and deleting user defined data types	2

LIST OF ELECTIVES FOR ELECTIVES 3, 6

(For The Candidates Admitted From 2019-20 Onwards)

Sl. No.	Subject code	Course name			
1.	NDAECA	HADOOP and Data Analytics			
2.	NDAECB	Storm for Data Analytics			
3.	NDAECC	Spark for Data Analytics			
4.	NDAECD	SPSS for Data Analytics			

NDAECAHADOOP AND DATACategoryLPCreditANALYTICSPE303

Preamble

To get introduced to the basic of Apache Hadoop, a free, open source, Java-based programming framework and also Learn about Hadoop's architecture and it's core components, such as Map Reduce and the Hadoop Distributed File System (HDFS).

Prerequisite

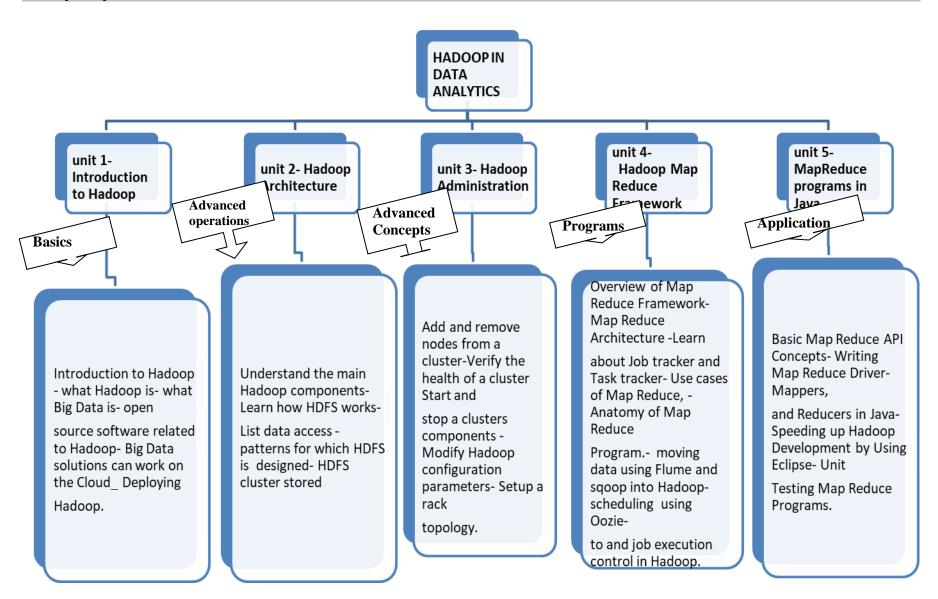
Introduction to data Analystics

Course Outcomes								
On the suc	On the successful completion of the course, students will be able to							
Course Ou	Course Outcomes Level							
CO1	Able to understand Hadoop's architecture and core	Understanding						
	components							
CO2	Able to know Hadoop clusters	Apply						
CO3	Able to apply Hadoop ecosystem such as Oozie,	Apply						
	Sqoop, Flume							

Mapping with Programme Outcomes

Cos	PSO1	PSO2	PSO3	PSO4	PSO5	PSO6
CO1	М	М				
CO2	М	М		L		
CO3		S	М		М	М

Category	Continuous	Assessmen	Terminal				
				Examination (75)			
Remember	5	5	5	20			
Understand	10	10	10	20			
Apply	5	5	5	10			
Analyze	5	5	5	10			
Evaluate				5			
Create							



Unit 1 – Introduction To Hadoop what Hadoop is- what Big Data is- open source software related to Hadoop- Big Data solutions can work on the Cloud_ Deploying Hadoop. (12hrs)

Unit 2 – Hadoop Architecture Understand the main Hadoop components-Learn how HDFS works- List data access –patterns for which HDFS is designed- HDFS cluster stored (**9hrs**)

Unit 3 – Hadoop Administration Add and remove nodes from a cluster-Verify the health of a cluster Start and stop clusters components - Modify Hadoop configuration parameters- Setup a rack topology. (13hrs)

Unit 4 - Hadoop Map Reduce Framework Overview of Map Reduce Framework- Map Reduce Architecture – Learn about Job tracker and Task tracker- Use cases of Map Reduce, -Anatomy of Map Reduce Program.- moving data using Flume and sqoop into Hadoopscheduling using Oozie- to and job execution control in Hadoop. (14hrs)

 Unit 5 – MapReduce programs
 Basic Map Reduce API Concepts- Writing Map Reduce

 Driver- Mappers and Reducers in Java-Speeding up Hadoop Development by Using Eclipse

 Unit Testing Map Reduce Programs
 (12hrs)

TOTAL (60hrs)

Books:

- 1. **Hadoop Beginner's Guide** by Garry Turkington Published by Packt Publishing Ltd. Livery Place35 Livery Street Birmingham B3 2PB, UK.ISBN 978-1-84951-7-300 www.packtpub.com
- 2. **Hadoop Illuminated** by Mark Kerzner and Sujee Maniyam [https://github.com/hadoopilluminated/hadoop-book]

References:

- 1. https://www.youtube.com/watch?v=-65WgvIJ5xo&feature=youtu.be
- 2. https://www.youtube.com/watch?v=PS5QSGAoLNw&feature=youtu.be
- 3. https://www.youtube.com/watch?v=8AtrYcqO5ho&feature=youtu.be
- 4. 4.https://www.youtube.com/watch?v=iJmJhxIsmb8&feature=youtu.be
- 5. https://www.youtube.com/watch?v=Gd1sVPOYzuk&feature=youtu.be
- 6. https://www.youtube.com/watch?v=LtGliUam-_U&feature=youtu.be
- 7. https://www.youtube.com/watch?v=sVrSx4zt8ho&feature=youtu.be

Course Con	tents and Lecture Schedule	
S.No.	Торіс	No. of Lectures
1	Introduction to Hadoop	
1.1	what Hadoop is	1
1.2	what Big Data is	2
1.3	open source software related to Hadoop	2
1.4	Big Data solutions can work on the Cloud	2
1.5	Deploying Hadoop	
2	Understand the main Hadoop components	
2.1	Learn how HDFS works	2
2.2	List data access	2
2.3	patterns for which HDFS is designed	2
2.4	HDFS cluster stored	1
3	Hadoop Administration	
3.1	Add and remove nodes from a cluster	2
3.2	The health of a cluster Start and stop a clusters components	2
3.3	Modify Hadoop configuration parameters	2
3.4	Setup a rack topology.	1
4	Hadoop Map Reduce Framework	
4.1	Overview of Map Reduce Framework	2
4.2	Map Reduce Architecture	2
4.3	Learn about Job tracker and Task tracker, Anatomy of	2
	Map Reduce	
4.4	Use cases of Map Reduce	
4.5	moving data using Flume and sqoop into Hadoop	2
4.6	scheduling using Oozie-	2
	to and job execution control in Hadoop.	
5	Map Reduce programs	
		2
5.1	Basic Map Reduce API Concepts	2
5.2	Writing Map Reduce Driver	2
5.3	Mappers and Reducers in Java	2
5.4	Speeding up Hadoop Development by Using Eclipse	2
5.5	Unit Testing Map Reduce Programs	2

NDAECBSTORM FORCategoryLPCreditDATA ANALYSTICSPE303

Preamble

To get introduced to make a career in Big Data Analytics using Apache Storm framework. It will give you enough understanding on creating and deploying a Storm cluster in a distributed environment.

Prerequisite

Basic knowledge of Java and Linux

Course Outcomes

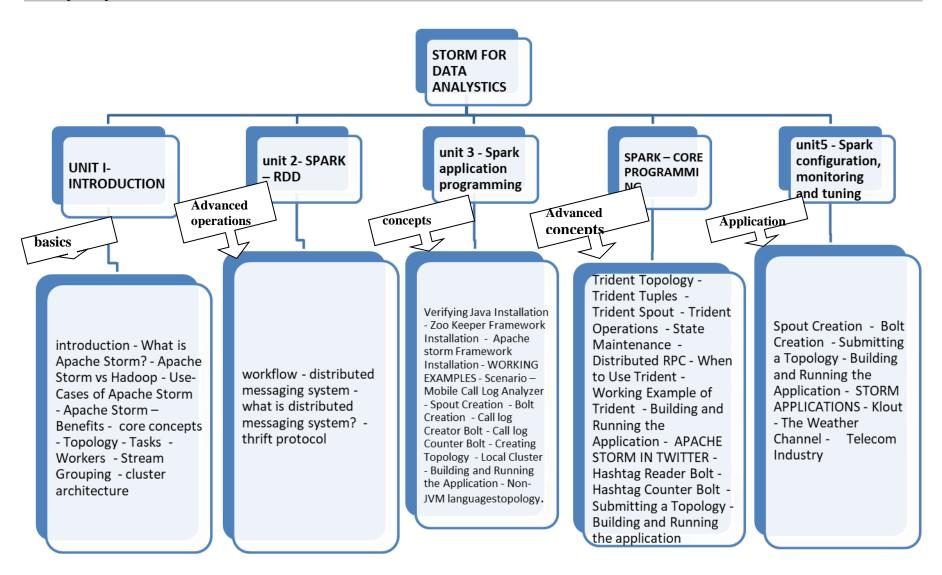
On the successful completion of the course, students will be able to

Course Ou	itcomes	Level
CO1	Able to apply Introduction to STORM	Understanding
CO2	Able to apply Storm application programming	Apply
CO3	Able to apply storm configuration, monitoring and	Apply
	tuning	

Mapping with Programme Outcomes

Cos	PSO1	PSO2	PSO3	PSO4	PSO5	PSO6
CO1	М	М				
CO2	М	М		L		
CO3		S	М		М	М

Category	Continuous	s Assessmen	Terminal	
				Examination (75)
Remember	5	5	5	20
Understand	10	10	10	20
Apply	5	5	5	10
Analyze	5	5	5	10
Evaluate				5
Create				5



UNIT I-INTRODUCTION What is Apache Storm? - Apache Storm vs Hadoop - Use-Cases of Apache Storm - Apache Storm – Benefits - core concepts - Topology - Tasks - Workers -Stream Grouping - cluster architecture (13hrs)

UNIT II- DISTRIBUTED MESSAGING SYSTEM Workflow - distributed messaging system - what is distributed messaging system? - Thrift protocol (10hrs)

UNIT III- INSTALLATION Verifying Java Installation - Zoo Keeper Framework Installation - Apache storm Framework Installation - WORKING EXAMPLES - Scenario – Mobile Call Log Analyzer - Spout Creation - Bolt Creation - Call log Creator Bolt - Call log Counter Bolt -Creating Topology - Local Cluster - Building and Running the Application - Non-JVM languages (13hrs)

UNIT IV: APACHE TRIDENT Trident Topology - Trident Tuples - Trident Spout - Trident Operations - State Maintenance - Distributed RPC - When to Use Trident - Working Example of Trident - Building and Running the Application - APACHE STORM IN TWITTER -Hashtag Reader Bolt - Hashtag Counter Bolt - Submitting a Topology - Building and Running the application (14hrs)

UNIT V-APACHE STORM IN YAHOO FINANCE Spout Creation - Bolt Creation -Submitting a Topology - Building and Running the Application - STORM APPLICATIONS -Klout - The Weather Channel - Telecom Industry (12hrs)

Total (60hrs)

Books:

2. Storm Real-Time Processing Cookbook, Author: Quinton Anderson, Publisher: Packt Publishing.

^{1.} Mastering Apache Storm by Ankit Jain.

Course C	Contents and Lecture Schedule	
S.No.	Торіс	No. of Lectures
1	INTRODUCTION	
1.1	Introduction	1
1.2	What Is Apache Storm?	2
1.3	Apache Storm Vs Hadoop	1
1.4	Use-Cases Of Apache Storm	2
1.5	Spark Built On Hadoop	2
1.6	1 1	2
2	DISTRIBUTED MESSAGING SYSTEM	
2.1	Workflow	1
2.2	Distributed Messaging System	2
2.3	665	2
2.4		2
3	UNIT III- INSTALLATION	
	Verifying Java	2
3.1	Installation	2
3.2	Zoo Keeper Framework Installation	2
3.3		2
3.4	WORKING EXAMPLES	
3.5	Scenario	2
3.6	Mobile Call Log Analyzer	2
3.7	Spout Creation	2
3.8	Bolt Creation and Call log Creator Bolt	2
3.9	Actions	2
3.10	Local Cluster	2
3.11	Non-JVM languages ge	2
4	APACHE TRIDENT	
	Trident Topology	
4.1	Trident Tuples	1
4.2	Trident Spout	2
4.3	Trident Operations	2
4.4	State Maintenance	2
4.5	Distributed RPC - When to Use Trident	2
5	UNIT V-APACHE STORM IN YAHOO FINANCE	
5.1	Spout Creation	2
5.2	Building and Running the Application	2
5.3	STORM APPLICATIONS	2

Preamble

To get introduced to Learn the fundamentals of Spark, the technology that is revolutionizing the analytics and big data world

Prerequisite

Introduction to data Analytics

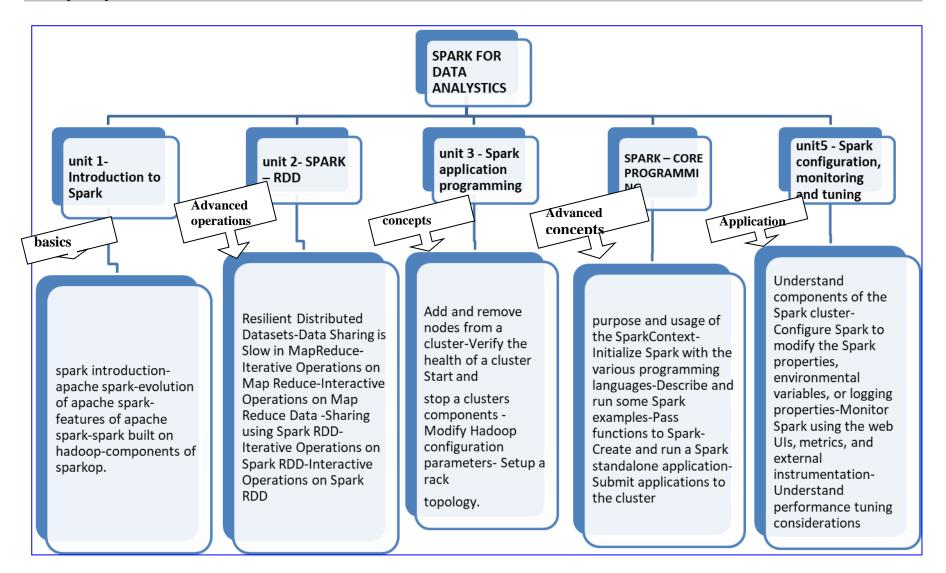
On the successful completion of the course, students will be able to

Course Ou	utcomes	Level
CO1	Able to apply Introduction to Spark	Understanding
CO2	Able to apply Spark application programming	Apply
CO3	Able to apply Spark configuration, monitoring and tuning	Apply

Mapping with Programme Outcomes

Cos	PSO1	PSO2	PSO3	PSO4	PSO5	PSO6
CO1	М	М				
CO2	М	М		L		
CO3		S	М		М	М

Category	Continuous Assessment Tests (25)			Terminal
				Examination (75)
Remember	5	5	5	20
Understand	10	10	10	20
Apply	5	5	5	10
Analyze	5	5	5	10
Evaluate				5
Create				5



Unit 1-Introduction to Spark Spark introduction-apache spark-evolution of apache spark-features of apache spark-spark built on hadoop-components of spark (12hrs)

Unit 2- SPARK – RDD Resilient Distributed Datasets-Data Sharing is Slow in MapReduce-Iterative Operations on Map Reduce-Interactive Operations on Map Reduce Data -Sharing using Spark RDD-Iterative Operations on Spark RDD-Interactive Operations on Spark RDD(12hrs)

Unit 3 - Spark application programming Purpose and usage of the Spark Context-Initialize Spark with the various programming languages-Describe and run some Spark examples-Pass functions to Spark-Create and run a Spark standalone application-Submit applications to the cluster (14hrs)

Unit 4 SPARK – CORE PROGRAMMING Spark Shell-RDD-Transformations-Actions-Programming with RDD-UN Persist the Storage (10hrs)

Unit5 - Spark configuration, monitoring and tuning Understand components of the Spark cluster-Configure Spark to modify the Spark properties, environmental variables, or logging properties-Monitor Spark using the web UIs, metrics, and external instrumentation-Understand performance tuning considerations (14hrs)

Total (60hrs)

Books:

- 1. LearningSpark by Holden Karau, Andy Konwinski, Patrick Wendell, and Matei Zaharia
- 2. Spark: The Definitive Guide by Matei Zaharia, Bill Chambers, Publisher: O'Reilly Media, Inc,Release Date: February 2018,ISBN: 9781491912201

Course	Contents and Lecture Schedule	
S.No.	Торіс	No. of Lectures
1	Introduction to Spark	
1.2	spark introduction	2
1.3	apache spark	2
1.4	evolution of apache spark	2
1.5	features of apache spark	2
1.6	spark built on hadoop	2
1.7	components of spark	2
2	SPARK – RDD	
2.1	Resilient Distributed Datasets	12
2.2	Data Sharing is Slow in MapReduce	1
2.3	Iterative Operations on Map Reduce	1
2.4	Interactive Operations on Map Reduce	1
2.5	Sharing using Spark RDD	2
2.6	Iterative Operations on Spark RDD	2
3	Spark application programming	
3.1	purpose and usage of the Spark Context	1
3.2	Initialize Spark with the various programming languages	2
3.3	Describe and run some Spark examples-	2
3.4	Pass functions to Spark	2
3.5	Create and run a Spark standalone application	2
3.6	Submit applications to the cluster	2
4	SPARK – CORE PROGRAMMING	
4.1	Spark Shell-RDD.	2
4.2	Transformations	2
4.3	Actions	2
4.4	Programming with RDD	2
4.5	UN Persist the Storage	2
5	Spark configuration, monitoring and tuning	2
5.1	Understand components of the Spark cluster	2
5.2	Configure Spark to modify the Spark properties	2
5.3	environmental variables, or logging properties-	2
5.4	Monitor Spark using the web UIs	2

NDAECD SPSS FOR DATA ANALYTICS	Category	L	Р	Credit
	PE	3	0	3

Preamble

To get introduced to the concept of more efficient and accurate complex predictive analysis and Integrate R and Python Programming with SPSS statistics more efficient

Prerequisite

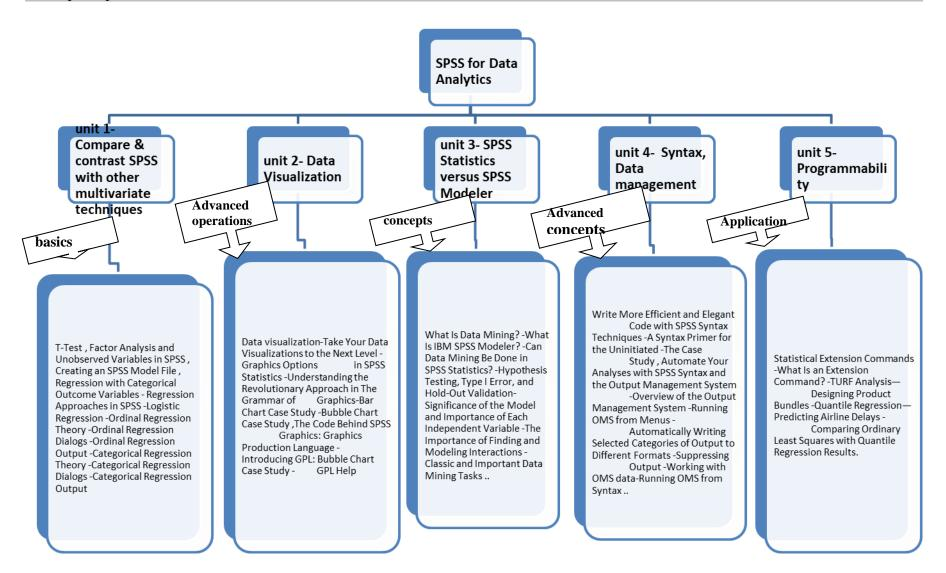
Introduction to data Analytics

Course C	Course Outcomes				
On the su	accessful completion of the course, students will be ab	le to			
Course C	Course Outcomes Level				
CO1	Able to understand SPSS architecture and core	Understanding			
	components				
CO2	Able to know R with SPSS	Apply			
CO3	Able to know Python with SPSS	Apply			

Mapping with Programme Outcomes

Cos	PSO1	PSO2	PSO3	PSO4	PSO5	PSO6
COS	1901	F302	1303	1304	1303	1200
CO1	Μ	Μ				
CO2	М	М		L		
CO3		S	М		М	М

Category	Continuous	s Assessmen	Terminal						
				Examination (75)					
Remember	5	5	5	20					
Understand	10	10	10	20					
Apply	5	5	5	10					
Analyze	5	5	5	10					
Evaluate				5					
Create				5					



Unit 1: Compare & Contrast SPSS with other multivariate techniques

T-Test, Factor Analysis and Unobserved Variables in SPSS, Creating an SPSS Model File, Regression with Categorical Outcome Variables - Regression Approaches in SPSS -Logistic Regression -Ordinal Regression Theory -Ordinal Regression Dialogs -Ordinal Regression Output -Categorical Regression Theory -Categorical Regression Dialogs -Categorical Regression Output. (12hrs)

Unit 2: Data Visualization

Data visualization-Take Your Data Visualizations to the Next Level - Graphics Options in SPSS Statistics -Understanding the Revolutionary Approach in The Grammar of Graphics-Bar Chart Case Study -Bubble Chart Case Study ,The Code Behind SPSS Graphics: Graphics Production Language - Introducing GPL: Bubble Chart Case Study -GPL Help (12hrs)

Unit 3: SPSS Statistics versus SPSS Modeler

What Is Data Mining? -What Is IBM SPSS Modeler? -Can Data Mining Be Done in SPSS Statistics? -Hypothesis Testing, Type I Error, and Hold-Out Validation-Significance of the Model and Importance of Each Independent Variable -The Importance of Finding and Modeling Interactions -Classic and Important Data Mining Tasks . (12hrs)

Unit 4: Syntax , Data Management

Write More Efficient and Elegant Code with SPSS Syntax Techniques -A Syntax Primer for the Uninitiated -The Case Study, Automate Your Analyses with SPSS Syntax and the Output Management System -Overview of the Output Management System -Running OMS from Menus - Automatically Writing Selected Categories of Output to Different Formats - Suppressing Output -Working with OMS data-Running OMS from Syntax . (14hrs)

Unit 5: Programmability

Statistical Extension Commands -What Is an Extension Command? -TURF Analysis— Designing Product Bundles -Quantile Regression—Predicting Airline Delays -Comparing Ordinary Least Squares with Quantile Regression Results . (10hrs)

Total (60hrs)

Books:

1. SPSS, Keith Statistics for Data Analysis and Visualization by Jason Verlen, Andrew Wheeler, Jon Peck, Jesus Salcedo McCormick.

2. A Handbook of Statistical Analyses using SPSS by Sabine Landau and Brian S. Everitt.

3. Discovering Statistics using SPSS by Field, Andy.

Course (Contents and Lecture Schedule			
S.No.	Торіс	No. of		
		Lectures		
1.	Compare & Contrast SPSS with other multivariate techniques			
1.1	T-Test	1		
1.2	Factor Analysis and Unobserved Variables in SPSS	1		
1.3	Creating an SPSS Model File	2		
1.4	Regression Approaches in SPSS			
1.5	Logistic Regression	2		
1.6	1.6 Ordinal Regression Theory			
1.7	Ordinal Regression Dialogs			
1.8	Ordinal Regression Output	2		
1.9	Categorical Regression Theory			
1.1	Categorical Regression Dialogs	1		
1.1	Categorical Regression Output.			
2.	Data Visualization			
2.1	Take Your Data Visualizations to the Next Level	1		
2.2	Graphics Options in SPSS Statistics	1		
2.3	Understanding the Revolutionary Approach in The Grammar of Graphics	1		
2.4	Bar Chart Case Study	1		
2.5	Bubble Chart Case Study			
2.6	Graphics Production Language	2		
2.7	Introducing GPL			
2.8	Bubble Chart Case Study	2		
2.9	GPL Help			
3.	SPSS Statistics versus SPSS Modeler			
3.1	What Is Data Mining?	2		
3.2	What Is IBM SPSS Modeler?	2		
3.3	Can Data Mining Be Done in SPSS Statistics?			
3.4		2		
3.5				
3.6	Significance of the Model and Importance of Each Independent Variable	1		
3.7	The Importance of Finding and Modeling Interactions	1		
3.8	Classic and Important Data Mining Tasks	2		
4.	Syntax, Data Management			
4.1	Write More Efficient and Elegant Code with SPSS Syntax Techniques	2		
4.0	A Syntax Primer for the Uninitiated	2		
4.2	·			
4.2	The Case Study	1		
	-	1 2		
4.3	The Case Study Automate Your Analyses with SPSS Syntax and the Output Management System			
4.3	Automate Your Analyses with SPSS Syntax and the Output Management System			
4.3 4.4	Automate Your Analyses with SPSS Syntax and the Output Management System Overview of the Output Management System -Running OMS from Menus			
4.3 4.4 4.5	Automate Your Analyses with SPSS Syntax and the Output Management System	2		
4.3 4.4 4.5	Automate Your Analyses with SPSS Syntax and the Output ManagementSystemOverview of the Output Management System -Running OMS from MenusAutomatically Writing Selected Categories of Output to Different	2		

4.9	Running OMS from Syntax	1
5	Programmability	
5.1	Statistical Extension Commands	1
5.2	What Is an Extension Command?	2
5.3	TURF Analysis	
5.4	Designing Product Bundles	2
5.5	Quantile Regression	
5.6	Predicting Airline Delays	1
5.7	Comparing Ordinary Least Squares with Quantile Regression Results	1

LIST OF ELECTIVES FOR ELECTIVES 7,8 (For The Candidates Admitted From 2019-20 Onwards)

Sl. No.	Subject code	Course name			
1.	NDAEDA	Web Frameworks for Big Data Projects			
2.	NDAEDB	Real-Time Big Data Analytics			
3.	NDAEDC	Challenges and Research Issues in Big Data Projects			
4.	NDAEDD	Cloud Computing [e-PG Pathshala]			

NDAEDA V	WEB FRAMEWORKS FOR BIG	Category	L	P	Credit
DATA PRO	JECTS	PE	3	0	3

Preamble

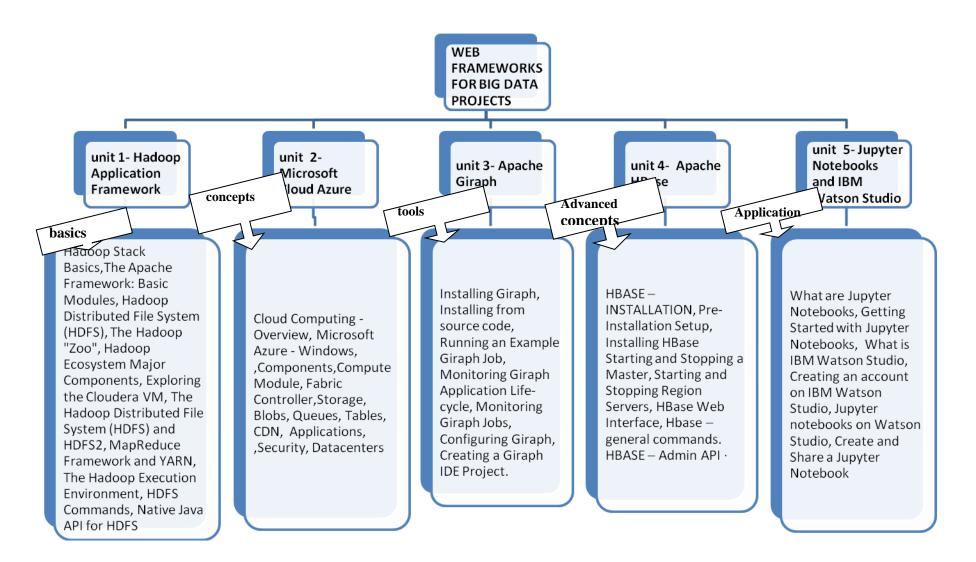
To understand and become familiar with the front end and user interface of few of the tools used for Data analytics.

Prerequis	Prerequisite					
Introducti	ion to Data Analytics					
Course O	utcomes					
On the su	ccessful completion of the course, students will be able	e to				
Course O	utcomes	Level				
CO1	Able to understand the frond end of different data	Understanding				
	analytics tools					
CO2	Work with the User Interface of Data Analytics	Understand and apply				
	tools for various purposes					
CO3	Apply the tools to do Data Analytics Projects	Apply				

Mapping with Programme Outcomes

•	rogramme outcomes							
	Cos	PSO1	PSO2	PSO3	PSO4	PSO5	PSO6	
	CO1	S	S	S	М	М	М	
	CO2	S	S	S	М	М	М	
	CO3	S	S	S	М	S	М	

Category	Continuous	s Assessmen	Terminal				
				Examination (75)			
Remember	5	5	5	20			
Understand	10	10	10	20			
Apply	5	5	5	10			
Analyze	5	5	5	10			
Evaluate				5			
Create				5			



Unit:I Hadoop Application Framework: Hadoop Stack Basics, The Apache Framework: Basic Modules, Hadoop Distributed File System (HDFS), The Hadoop "Zoo", Hadoop Ecosystem Major Components, Exploring the Cloudera VM, The Hadoop Distributed File System (HDFS) and HDFS2, Map Reduce Framework and YARN, The Hadoop Execution Environment, HDFS Commands, Native Java API for HDFS (14hrs)

Unit: II Microsoft Cloud Azure: Cloud Computing - Overview, Microsoft Azure - Windows, ,Components, Compute Module, Fabric Controller, Storage, Blobs, Queues, Tables, CDN, Applications, ,Security, Datacenters. (10hrs)

Unit: III Apache Giraph.: Installing Giraph, Installing from source code, Running an Example Giraph Job, Monitoring Giraph Application Life-cycle, Monitoring Giraph Jobs, Configuring Giraph, Creating a Giraph IDE Project. (11hrs)

Unit:IV Apache HBase: HBASE – INSTALLATION, Pre-Installation Setup, Installing HBase Starting and Stopping a Master, Starting and Stopping Region Servers, HBase Web Interface, Hbase – general commands. HBASE – Admin API · (11hrs)

Unit:V Jupyter Notebooks and IBM Watson Studio: What are Jupyter Notebooks, Getting Started with Jupyter Notebooks, What is IBM Watson Studio, Creating an account on IBM Watson Studio, Jupyter notebooks on Watson Studio, Create and Share a Jupyter Notebook

(14hrs) Total (60hrs)

Books:

1. Large Scale Graph Processing Using Apache Giraph, 'Sherif Sakr, Faisal Moeen, Ibrahim Abdelaziz, Zuhair Khayyat', Springer International Publishing AG, http://dx.doi.org/10.1007/978-3-319-47431-1

URLs

https://www.coursera.org/learn/hadoop https://www.tutorialspoint.com/microsoft_azure/ https://www.tutorialspoint.com/hbase/hbase_tutorial.pdf http:// dx.doi.org/10.1007/978-3-319-47431-1 https://www.coursera.org/learn/open-source-tools-for-data-science

Course C	Contents and Lecture Schedule			
S.No.	Торіс	No. of		
		Lectures		
1.	Hadoop Application Framework			
1.1	Hadoop Stack Basics, The Apache Framework: Basic Modules, Hadoop Distributed File System (HDFS), The Hadoop "Zoo",	3		
1.2	1.2 Hadoop Ecosystem Major Components, Exploring the Cloudera VM,			
1.3	The Hadoop Distributed File System (HDFS) and HDFS2, MapReduce Framework and YARN,	2		
1.4	The Hadoop Execution Environment	2		
1.5	HDFS Commands, Native Java API for HDFS	3		
2.	Microsoft Cloud Azure	5		
2.1	Cloud Computing - Overview,	3		
2.2	Microsoft Azure - Windows, ,Components,Compute Module, Fabric Controller,Storage,	3		
2.3	Blobs	3		
2.4	2.4 ,Security			
2.5				
3.	Apache Giraph			
3.1	Installing Giraph,	3		
3.2	Installing from source code, Running an Example Giraph Job,	3		
3.3	Monitoring Giraph Application Life-cycle,	5		
3.4	Monitoring Giraph Jobs,			
3.5	Configuring Giraph, Creating a Giraph IDE Project	3		
4.	Apache HBase			
4.1	HBASE – INSTALLATION,	3		
4.2	Pre-Installation Setup, Installing HBase	3		
4.3	Starting and Stopping a Master, Starting and Stopping Region	3		
	Servers,			
4.4	HBase Web Interface, Hbase – general commands.	3		
4.5	HBASE – Admin API	2		
5	Jupyter Notebooks and IBM Watson Studio			
5.1	What are Jupyter Notebooks, Getting Started with Jupyter Notebooks,	3		
5.2	What is IBM Watson Studio,	4		
5.3	Creating an account on IBM Watson Studio,			
5.4	Jupyter notebooks on Watson Studio,	2		
5.5	Create and Share a Jupyter Notebook	2		

NDAEDB	REAL-TIME BIG DATA	Category	L	Р	Credit
ANALYTIC	CS	PE	3	0	3

Preamble

To understand streaming real time data from APIs and the issues, challenges associated while accessing data from Real Time Data Sources.

Prerequisite

Introduction to Data Analytics

Course Outcomes

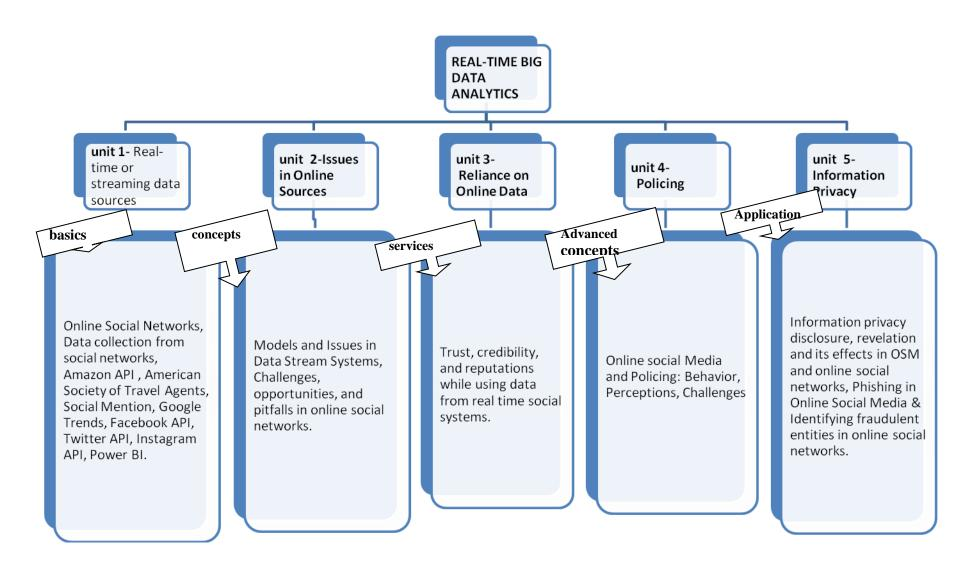
On the successful completion of the course, students will be able to

Course Ou	itcomes	Level
CO1	Know how real-time data can be streamed.	Understanding
CO2	Understand the challenges and issues in using online data.	Understand and apply
CO3	Keep in mind the privacy issues while using real- time data.	Apply

Mapping with Programme Outcomes

Cos	PSO1	PSO2	PSO3	PSO4	PSO5	PSO6
CO1	S	S	S	М	М	М
CO2	S	S	S	М	М	М
CO3	S	S	L	М	S	М

Category	Continuous	s Assessmen	Terminal	
				Examination (75)
Remember	5	5	5	20
Understand	10	10	10	20
Apply	5	5	5	10
Analyze	5	5	5	10
Evaluate				5
Create				5



Unit:I **Real-time or streaming data sources:** Online Social Networks, Data collection from social networks, Amazon API, American Society of Travel Agents, Social Mention, Google Trends, Facebook API, Twitter API, Instagram API, Power BI. (14hrs)

Unit: II Issues in Online Sources: Models and Issues in Data Stream Systems, Challenges, opportunities, and pitfalls in online social networks. (12hrs)

Unit: III Reliance on Online Data: Trust, credibility, and reputations while using data from real time social systems. (10hrs)

Unit: IV Policing: Online social Media and Policing: Behavior, Perceptions, Challenges (12hrs)

Unit:V Information Privacy: Information privacy disclosure, revelation and its effects in OSM and online social networks, Phishing in Online Social Media & Identifying fraudulent entities in online social networks. (14hrs)

Total (60hrs)

Books:

1. Online Social Media and Police in India:Behavior, Perceptions, Challenges, 'Niharika Sachdeva, Ponnurangam Kumaraguru', Cybersecurity Education and Research Centre. Available:

https://www.researchgate.net/publication/260678980_Online_Social_Media_and_Police_in_Indi a_Behavior_Perceptions_Challenges [accessed Dec 16 2018].

2. Nptel course on Privacy and security in Online Social Media by Pandurangan Kumaraguru.

3. Models and Issues in Data Stream Systems Brian Babcock Shivnath Babu Mayur Datar Rajeev Motwani Jennifer Wido, Department of Computer Science Stanford University.

URLS

1. https://docs.microsoft.com/en-us/power-bi/service-real-time-streaming

2. https://infolab.usc.edu/csci599/Fall2002/paper/DML2_streams-issues.pdf

Course C	Contents and Lecture Schedule			
S.No.	Торіс	No. of		
		Lectures		
1.	Real-time or streaming data sources			
1.1	Online Social Networks, Data collection from social networks,	3		
1.2	Amazon API, American Society of Travel Agents,	3		
1.3	Social Mention, Google Trends, Facebook API,	2		
1.4	Twitter API, Instagram API,	2		
1.5	Power BI.	3		
2.	Issues in Online Sources			
2.1	Models and Issues in Data Stream Systems,	3		
2.2	Challenges, opportunities.	3		
2.3	pitfalls in online social networks.	3		
3.	Reliance on Online Data			
3.1	Trust while using data from real time social systems.	3		
3.2	Credibility while using data from real time social systems.	3		
3.3	Reputations while using data from real time social systems.	5		
4.	Policing			
4.1	Online social Media and Policing	3		
4.2	Behavior	3		
4.3	Perceptions	3		
4.4	Challenges	3		
5	Information Privacy			
5.1	Information privacy disclosure,	3		
5.2	revelation and its effects in OSM and online social networks,	4		
5.3	Phishing in Online Social Media			
5.4	Identifying fraudulent entities in online social networks.	2		

NDAEDC CHALLENGES AND RESEARCHCategoryLPCreditISSUES IN BIG DATA PROJECTSPE303

Preamble

To understand challenges and Research Issues in Big Data Projects and to prepare towards facing those issues.

Prerequisite

Introduction to Data Analytics

Course Outcomes

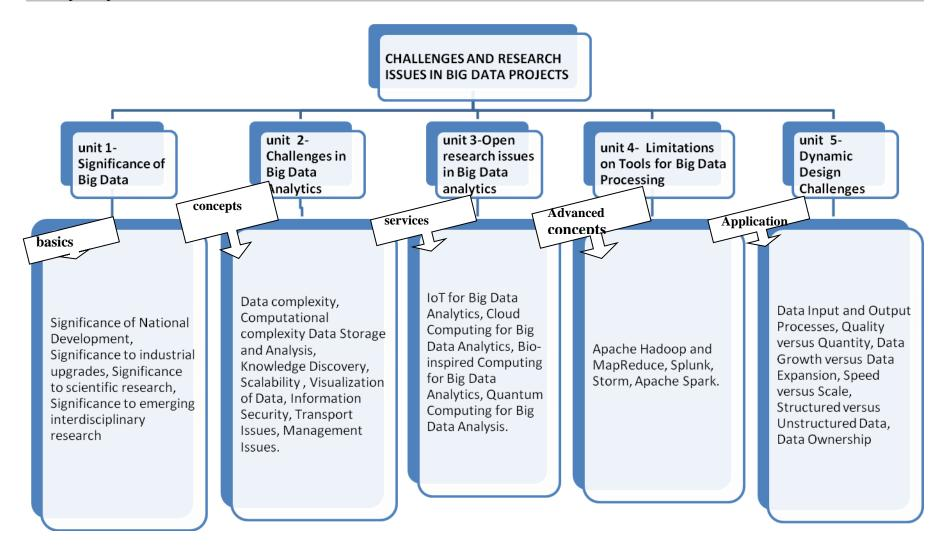
On the successful completion of the course, students will be able to

Course O	utcomes	Level
CO1 Know the challenges of Data Analytics.		Understanding
CO2	Understand the Research Issues in Analytics	Understand
CO3	Keep in mind the issues for taking up the Data Projects	Apply

Mapping with Programme Outcomes

Co	S	PSO1	PSO2	PSO3	PSO4	PSO5	PSO6
CC	D1	S	М	L	S	М	М
CC	02	S	М	L	S	М	М
CC)3	S	М	L	S	S	М

Category	Continuous	s Assessmen	Terminal	
			Examination (75)	
Remember	5	5	5	20
Understand	10	10	10	20
Apply	5	5	5	10
Analyze	5	5	5	10
Evaluate				5
Create				5



Unit: I Significance of Big Data: Significance of National Development, Significance to industrial upgrades, Significance to scientific research, Significance to emerging interdisciplinary research (12hrs)

Unit: II Challenges in Big Data Analytics: Data complexity, Computational complexity Data Storage and Analysis, Knowledge Discovery, Scalability, Visualization of Data, Information Security, Transport Issues, Management Issues. (13hrs)

Unit: III Open research issues in Big Data analytics: IoT for Big Data Analytics, Cloud Computing for Big Data Analytics, Bio-inspired Computing for Big Data Analytics, and Quantum Computing for Big Data Analysis. (13hrs)

Unit:IV Limitations on Tools for Big Data Processing: Apache Hadoop and MapReduce, Splunk, Storm, Apache Spark. (10hrs)

Unit:V Dynamic Design Challenges: Data Input and Output Processes, Quality versus Quantity, Data Growth versus Data Expansion, Speed versus Scale, Structured versus Unstructured Data, Data Ownership (12hrs)

Total (60hrs)

Books:

1. Significance and Challenges of Big Data Research ☆ Xiaolong Jin a,*, Benjamin W. Wah a,b, Xueqi Cheng a, Yuanzhuo Wang, Elsevier Publications

2. A Survey on Big Data Analytics: Challenges, Open , Research Issues and Tools, 'D. P. Acharjya, Kauser Ahmed P', International Journal of Advanced Computer Science and Applications, Vol. 7, No. 2, 2016.

3. Big Data: Issues and Challenges Moving Forward, 'Stephen Kaisler, Frank Armour, J. Alberto Espinosa, William Money',

4. Addressing Big Data Issues in Scientific Data Infrastructure, 'Yuri Demchenko, Paola Grosso, Cees de Laat'

URLS

1. <u>https://infolab.usc.edu/csci599/Fall2002/paper/DML2_streams-issues.pdf</u> https://infolab.usc.edu/csci599/Fall2002/paper/DML2_streams-issues.pdf

Course C	Contents and Lecture Schedule	
S.No.	Topic	No. of
		Lectures
1.	Significance of Big Data	
1.1	Significance of National Development,	3
1.2	Significance to industrial upgrades	3
1.3	Significance to scientific research,	2
1.4	Significance to emerging interdisciplinary research	2
2.	Challenges in Big Data Analytics	
2.1	Data complexity, Computational complexity Data Storage and Analysis,	3
2.2	Knowledge Discovery, Scalability,	3
2.3	Visualization of Data, Information Security,	3
2.4	Transport Issues, Management Issues	
3.	Open research issues in Big Data analytics	
3.1	IoT for Big Data Analytics,	3
3.2	Cloud Computing for Big Data Analytics,	3
3.3	Bio-inspired Computing for Big Data Analytics,	3
3.4	Quantum Computing for Big Data Analysis.	2
4.	Limitations on Tools for Big Data Processing:	
4.1	Apache Hadoop and MapReduce,.	3
4.2	Splunk,	3
4.3	Storm,	2
4.4	Apache Spark	2
5	Dynamic Design Challenges	
5.1	Data Input and Output Processes,	3
5.2	Quality versus Quantity,	4
5.3	Data Growth versus Data Expansion,	7
5.4	Speed versus Scale, Structured versus Unstructured Data, Data Ownership	3

NDAEDD CLOUD COMPUTING

Category	L	Р	Credit
PE	3	0	3

Preamble

To articulate the main concepts, key technologies, strengths, and limitations of cloud computing and the possible applications for state-of-the-art cloud computing and to learn the core issues of cloud computing such as security, privacy, and interoperability.

Prerequisite

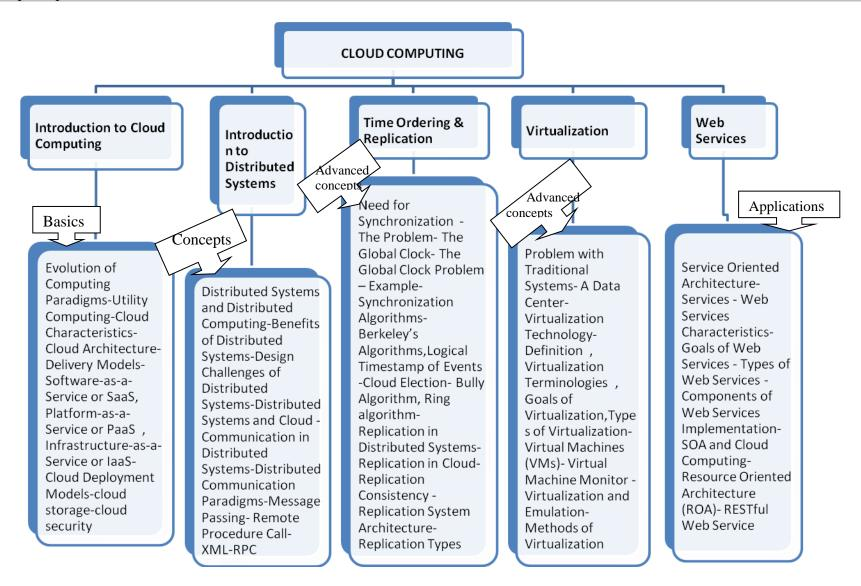
Introduction to networking

Course (Dutcomes	
On the st	uccessful completion of the course, students will be able	to
Course (Dutcomes	Level
CO1	Able to understand the main concepts, key technologies, strengths, and limitations of cloud computing	Understanding
CO2	Able to know the core issues of cloud computing such as security, privacy, and interoperability	Understanding
CO3	Able to generate new ideas and innovations in cloud computing	Apply

Mapping with Programme Outcomes

_	0		-				
	Cos	PSO1	PSO2	PSO3	PSO4	PSO5	PSO6
	CO1	М	М				
	CO2	М	М		L		
	CO3		S	М		М	М

Category	Continuous Assessment Tests (25)			Terminal
			Examination (75)	
Remember	5	5	5	20
Understand	10	10	10	20
Apply	5	5	5	10
Analyze	5	5	5	10
Evaluate				5
Create				



UNIT I Introduction to Cloud Computing: Evolution of Computing Paradigms-UtilityComputing-Cloud Characteristics-Cloud Architecture-Delivery Models-Software-as-a-Service or SaaS, Platform-as-a-Service or PaaSCloud Deployment Models-cloud storage-cloud security[11 hrs]

UNIT II Introduction to Distributed Systems: Distributed Systems and Distributed Computing-Benefits of Distributed Systems-Design Challenges of Distributed Systems-Distributed Systems and Cloud - Communication in Distributed Systems-Distributed Communication Paradigms-Message Passing- Remote Procedure Call-XML-RPC[13 hrs]

UNIT III Time Ordering & Replication:Need for Synchronization - The Problem- The Global Clock- The Global Clock Problem – Example- Synchronization Algorithms-Berkeley's Algorithms,Logical Timestamp of Events -Cloud Election- Bully Algorithm, Ring algorithm- Replication in Distributed Systems- Replication in Cloud- Replication Consistency -Replication System Architecture-Replication Types [14 hrs]

UNIT IV Virtualization:Problem with Traditional Systems- A Data Center-Virtualization Technology- Definition , Virtualization Terminologies , Goals of Virtualization,Types of Virtualization- Virtual Machines (VMs)- Virtual Machine Monitor - Virtualization and Emulation-Methods of Virtualization [11 hrs]

UNIT V Web Services: Service Oriented Architecture- Services - Web Services Characteristics- Goals of Web Services - Types of Web Services - Components of Web Services Implementation- SOA and Cloud Computing- Resource Oriented Architecture (ROA)- RESTful Web Service [11 hrs]

Total (60hrs)

References:

1. https://epgp.inflibnet.ac.in/ahl.php?csrno=7

Course (Contents and Lecture Schedule	
S.No.	Торіс	No. of
		Lectures
1.	UNIT I Introduction to Cloud Computing:	1
1.1	Evolution of Computing Paradigms-Utility Computing	2
1.2	Cloud Characteristics-Cloud Architecture	2
1.3	Delivery Models-Software-as-a-Service or SaaS, Platform-as-a- Service or PaaS, Infrastructure-as-a-Service or IaaS	4
1.4	Cloud Deployment Models-cloud storage-cloud security	3
2.	Introduction to Distributed Systems:	
2.1	Distributed Systems and Distributed Computing-Benefits of Distributed Systems	2
2.2	Design Challenges of Distributed Systems-Distributed Systems and Cloud	3
2.3	Communication in Distributed Systems-Distributed Communication Paradigms	3
2.4	Message Passing- Remote Procedure Call-XML-RPC	3
3.	Time Ordering & Replication:	
3.1	Need for Synchronization - The Problem	2
3.2	The Global Clock- The Global Clock Problem – Example	3
3.3	Synchronization Algorithms- Berkeley's Algorithms	3
3.4	Logical Timestamp of Events -Cloud Election- Bully Algorithm, Ring algorithm	4
3.5	Replication in Distributed Systems- Replication in Cloud- Replication Consistency	3
3.6	Replication System Architecture-Replication Types	2
4.	Virtualization:	
4.1	Problem with Traditional Systems- A Data Center	2
4.2	Virtualization Technology- Definition, Virtualization Terminologies, Goals of Virtualization	3
4.3	Types of Virtualization- Virtual Machines (VMs)	3
4.4	Virtual Machine Monitor - Virtualization and Emulation	2
4.5	Methods of Virtualization	1
5	Web Services	
5.1	Service Oriented Architecture- Services - Web Services Characteristics- Goals of Web Services	3
5.2	Types of Web Services - Components of Web Services Implementation	3
5.3	SOA and Cloud Computing- Resource Oriented Architecture (ROA)	3
	RESTful Web Service	2